Dynapro Drawer Slides

Kitchens

Doors

Kitchen Accessories

Hinges

Drawer Slides

Plywood Melamine

Veneer Edgebanding

Laminate

Solid Surface

Closets

Furniture

Pulls & Knobs

Lighting

Grommets

Locks, Lock Systems

Molding, Carvings

Tools

Adhesives Solvents Abrasives

Chemicals Staples Screws



Efficient, Effective, Concealed,

Dynapro, the new generation of undermount slides for wood drawers, combines intelligent features plus superb gliding action for today's modern cabinetry

With a drawer slide as technically advanced as the

With a drawer slide as technically advanced as the Dynapro, you will find many enhanced features. One example is the ease in which the Dynapro pulls open and naturally the closing action is just as sophisticated with the Grass Softclose system.



Synchronization achieves smooth operation without a sound.

In contrast to conventional undermount slide systems, Dynapro is the only slide that features a synchronization mechanism. This mechanical synchronization of each individual slide ensures enhanced comfort and movement without annoying sounds or resistance. The operating function of Dynapro remains unchanged even when moving heavy loads. Loads of up to 130 pounds present no problem for Dynapro. Abrasion-resistant nylon rollers ensure smooth and even operation.



3D adjustment option for perfect alignment: Height adjustment, Side adjustment, and Tilt adjustment.

Dynapro is the first undermount slide system to offer an integrated three-dimensional adjustment option. The drawer can be adjusted vertically, horizontally, and in the tilt angle. Dynapro is the first undermount slide that has incorporated a 3-dimensional adjustment that has long been a standard for drawer systems such as Nova Pro and DWD XP. Adjustments are simple operations and easily performed without the use of tools. In short, it just takes a few tweaks to achieve perfect alignment.



But it's not only the end user who benefits from these technical developments. For installers and cabinet manufacturers, Dynapro's precise drawer front alignment is a plus.

With operating comfort, stability, maximum adjustment, quiet operation, and increased carrying capacity, Dynapro provides what today's cabinet makers and end users want most.



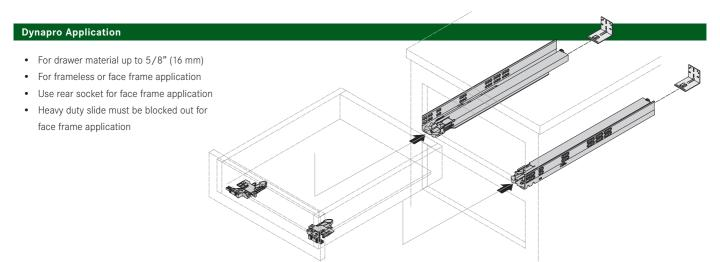
Dynapro Drawer Slides

- Synchronization for smooth, silent operation
- Ridges on drawer member and front locking devices for immediate connection
- Support roller for uniform drawer front height
- 3-D adjustment tilt, height, and side is simple, tool free and easily accessible
- Easy to open with a low pull-out force
- Wide drawer member provides stability between cabinet and drawer member

- • Uniform height position of drawer front panel regardless of weight due to the support roller.

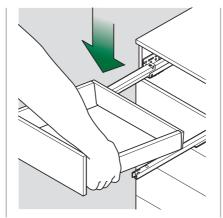


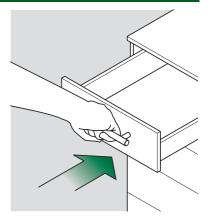
- Ridges on the slide and front locking device connect immediately at installation for maximum connection between the drawer slide and front locking device.
- Excellent running performance due to the world's first synchronization in Concealed drawer slides.



Inserting the drawer

Place drawer on extended Dynapro slide and push in until it engages audibly





Kitchens

Doors

Kitchen Accessories

Hinges

Drawer Slides

Plywood

Melamine

Veneer Edgebanding

Laminate

Solid Surface

Closets

Furniture Hardware

Pulls & Knobs

Lighting

Grommets

Locks, Lock Systems

Molding, Carvings

Tools

Adhesives Solvents Abrasives



Dynapro Drawer Slides

Kitchens

Doors

Kitchen Accessories

Hinges

Drawer Slides

Plywood Melamine

Veneer Edgebanding

Laminate

Solid Surface

Closets

Frameless

Furniture Hardware

> Pulls & Knobs

Lighting

Grommets

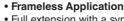
Locks, Lock Systems

Molding, Carvings

Tools

Adhesives Solvents Abrasives

Chemicals Staples Screws



- Full extension with a synchronized mechanism
- · Soft-close damping system
- Maximum connection to drawer slide and front locking device
- Integrated 2-dimensional adjustment for alignment (2-D)
- Integrated 3-dimensional adjustment for alignment (3-D)
- Height adjustment + 3.5 mm
- Side adjustment ± 1.5 mm
- 88 lbs. LOAD rating (40 kg)
- For 5/8" (16 mm) drawer material

4 (5/32'') Setback

00 0000

min. 266 (10 15/32' 229 (9'')

min. 327 (12 7/8

min. 403 (15 7/8"

min. 479 (18 27/32")

min. 555 (21 27/32")

000

000

2-D FRAMELESS ORDER NUMBERS

229 mm (9")	25-912A
305 mm (12")	25-914A
381 mm (15")	
457 mm (18")	
533 mm (21")	

G*GRASS

Determine the interior cabinet depth and choose the right slide.
 Measure from outside of the face frame or outside of the side panel to the cabinet back / cross stretcher. Refer to the charts

below to choose the correct face frame or frameless slide. Drawer box length will correspond.

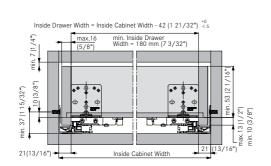
2. Prepare your drawer box

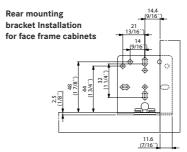
A Calculate the outside drawer box width

Example: When using 16 mm (5/8") drawer material, the formula is:Inside cabinet width minus 10 mm (3/8")

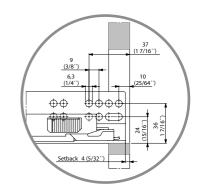
B The drawer bottom reveal is 10 mm (3/8") to13 mm (1/2") deep.

- C Drawer back notch = 35 mm (1 3/8")
- 3. Layout your cabinet





Pre-drilling recommended Ø2.5 mm (3/32")





Dynapro Drawer Slides

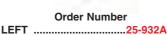
Front locking device

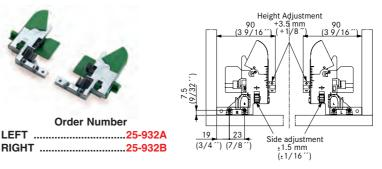
- For 2-dimensional and 3-dimensional drawers
- · For standard width drawers
- · For standard width inset drawers
- Minimum inside drawer width 180 (7 3/32")

Pre-drilling recommended Ø2.5 mm (3/32")

Patent Pending







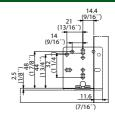
Rear mounting socket for 12" - 21" slides

- For 12" 21" drawers
- · For Face Frame application
- · Heavy duty slide must be blocked out for Face Frame application

Pre-drilling recommended Ø2.5 mm (3/32")



Order Number 25-948

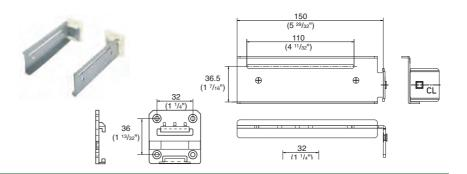


Rear mounting socket for 9" slide

- · For 9" drawer
- · For Face Frame application
- For installation depth min. 269 mm (10 1%2") to 299 mm (11 34")

Pre-drilling recommended Ø2.5 mm (3/32")

Special Order



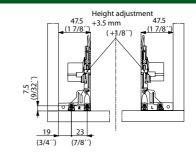
Narrow front locking device

- · For 1-dimensional and 2-dimensional drawers
- · For narrow and standard width drawers
- · For narrow and standard width inset drawers
- Minimum inside drawer width 95 mm (3 3/4")

Pre-drilling recommended Ø2.5 mm (3/32")



Order Number 25-932E....Left Order Number 25-932F...Right



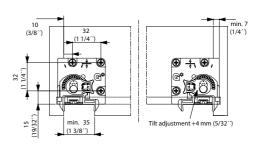
Adjustment adapter

- · Provides tilt adjustment with Dynapro 3-D and Dynapro 3-D heavy duty
- Tilt adjustment +4 mm (5/32")
- · For Frameless or Face Frame application

Pre-drilling recommended Ø2.5 mm (3/32")



Order Number 25-932C.....Left Order Number 25-932D...Right



Kitchens

Doors

Kitchen Accessories

Hinges

Drawer Slides

Plywood Melamine

Veneer Edgebanding

Laminate

Solid Surface

Closets

Furniture

Pulls Knobs

Lighting

Grommets

Locks, Lock **Systems**

Molding, Carvings

Tools

Adhesives Solvents Abrasives

Zargen 6036 System



85mm (3 3/8") Side Height

Kitchens

Description

Doors

Kitchen Accessories

Hinges

- Integrated drawer slide and drawer side
- Self-closing feature with 60 mm (2 3/8") closing range
- Built-in drawer front bumpers
- · Quick assembly through dowelled and integrated front fixing brackets
- · White baked-on epoxy finish
- LOAD capacity: 100 lbs.
- Adjustment: Height (± 2 mm), Side (± 1.5 mm)

Slides

Plywood Melamine

Veneer Edgebanding

Laminate

Solid

Closets

Furniture Hardware

> Pulls Knobs

Lighting

Grommets

Locks, Lock Systems

Molding, Carvings

Tools

Adhesives Solvents Abrasives

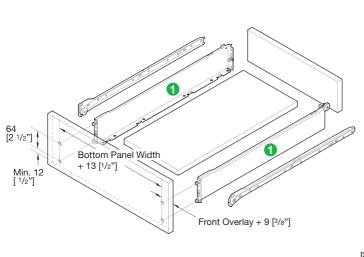
Chemicals Staples Screws

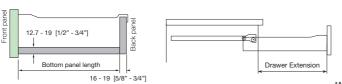
• Tolerance adjustment 2 mm (3/32")

ORDER NUMBERS

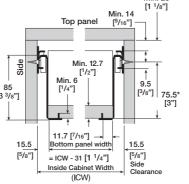
350 mm (14")	25-754
400 mm (16")	25-756
440 mm (18")	25-758
470 mm (18 1/2")	25-760
510 mm (20")	25-748
550 mm (22")	25-762







12 [1/2"] 96 [3 3/4"] Fastening positio 135.5 [5 5/16"] Back 42 Bottom panel width 37.5 [1 ¹/₂"] Back panel width= Countersunk 1mm beve**l**ed 6.5 boreholes Bottom panel width



0.5 x 45°

[1/4"]

10/depth

6.5

6.5 [¹/4"]

B = A - Slide Constant Centerline of cabinet member 69 [2 11/16"] 6.5 [1/4"] 2 8 Min. 12 [1/2"]

*Allow minimum of 3mm [1/8"] for bottom clearance. If screws are used, increase clearance accordingly.

Dimensions in millimeters, approximate fractional inch equivalents as noted.



Zargen 6026 System

Description

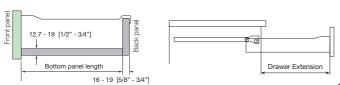
- Integrated drawer slide and drawer side
- Self-closing feature with 60 mm (2 3/8") closing range
- Built-in drawer front bumpers
- · Quick assembly through dowelled and integrated front fixing brackets
- · White baked-on epoxy finish
- Tolerance adjustment 2 mm (3/32")
- LOAD capacity: 100 lbs.

 Adjustment: Height (± 1.5 mm), Side (± 1.2 mm) - Manual adjustment by moving front to required position.

85mm (3 3/8") Side Height



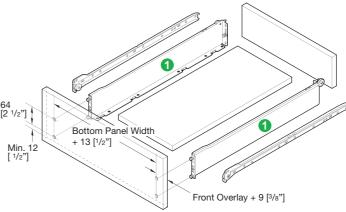
12 [1/2"] 12 [1/2"] 96 [3 3/4"] 64 [2¹/₂"] Fastening position for railing clip 6150-02 35.5 [5 5/16"] 64 [3 1/4"] Front Back 6.5 [1/4"] 37.5 [1 ¹/₂"] 6.5 Back panel width= Countersunk 6.5 [1/4"] Bottom panel width beveled $0.5 \times 45^{\circ}$

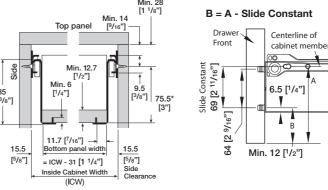


ORDER NUMBERS Pack 10 pcs.

350 mm (14").......25-861 400 mm (16")......25-863 470 mm (18 1/2")......25-866 510 mm (20")......25-751 550 mm (22")......25-868 BULK PACK 400 pcs. 470 mm (18")......25-954

510 mm (20").....25-747





*Allow minimum of 3mm [1/8"] for bottom clearance. If screws are used, increase clearance accordingly.

Dimensions in millimeters, approximate fractional inch equivalents as noted.

Kitchens

Doors

Kitchen Accessories

Hinges

Drawer Slides

Plywood

Melamine

Veneer Edgebanding

Laminate

Solid Surface

Closets

Furniture Hardware

Pulls & Knobs

Lighting

Grommets

Locks, Lock Systems

Molding, Carvings

Tools

Adhesives Solvents Abrasives

Chemicals Staples Screws

Subject to technical modifications without notice.

Zargen 6236 System



Kitchens

Description

Doors

Kitchen Accessories

Hinges

Drawer

• Integrated drawer slide and drawer side

• Self-closing feature with 60 mm (2 3/8") Closing range

Material thickness 1.3 mm (1/16")

• Built-in drawer front bumpers

· Quick assembly through dowelled and integrated front fixing brackets

• White baked-on epoxy finish

Tolerance adjustment 2 mm (3/32")

LOAD capacity: 100 lbs.

• Adjustment: Height (± 2 mm), Side (± 1.5 mm)

Slides

Melamine

Veneer Edgebanding

Laminate

Solid Surface

Closets

Furniture Hardware

> Pulls & Knobs

Lighting

Grommets

Locks, Lock Systems

Molding, Carvings

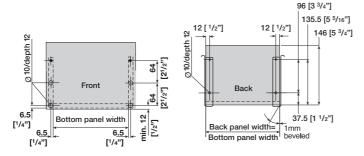
Tools

Adhesives Solvents Abrasives

Chemicals Staples Screws

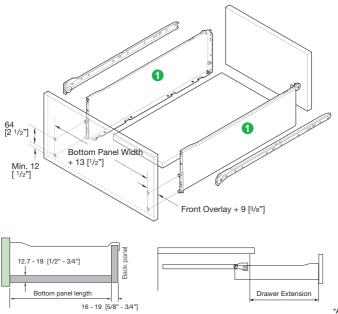
ORDER NUMBERS

350 mm (14")......25-787 400 mm (16")......25-847 440 mm (18")......25-848 470 mm (18 1/2").....25-880 510 mm (20")......25-780 550 mm (22")......25-862

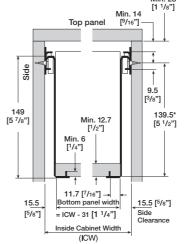


149mm (5 7/8") Side Height

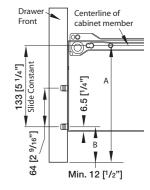




Subject to technical modifications without notice



B = A - Slide Constant



*Allow minimum of 3mm [1/8"] for bottom clearance. If screws are used, increase clearance accordingly.

Dimensions in millimeters, approximate fractional inch equivalents as noted.



Zargen 6436 System

Description

- Integrated drawer slide and drawer side
- Self-closing feature with 60 mm (2 3/8") Closing range
- Material thickness 1.3 mm (1/16")
- Built-in drawer front bumpers
- Quick assembly through dowelled and integrated front fixing brackets
- · White baked-on epoxy finish
- Tolerance adjustment 2 mm (3/32")
- LOAD capacity: 100 lbs.
- Adjustment: Height (± 2 mm), Side (± 1.5 mm)

213mm (8 3/8") Side Height

Bottom Panel Width

16 - 19 [5/8" - 3/4"]

13 [1/2"]

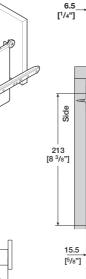
Min. 12

12.7 - 19 [1/2" - 3/4"]

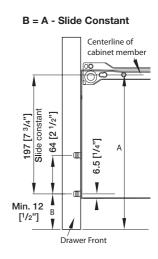
ORDER NUMBERS

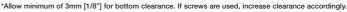
350 mm (14")	25-789
400 mm (16")	25-791
470 mm (18 1/2")	25-828
510 mm (20")	25-781
550 mm (22")	25-830

160.5 [6 ⁵/16"]
197.5 [7 ³/4"]
197.5 [7 ³/4"]
10.5 [6 ⁵/16"]
197.5 [7 ³/4"]
10.5 [6 ⁵/16"]
197.5 [7 ³/4"]
10.5 [6 ⁵/16"]
10.5 [7 ³/4"]
10.5 [7



Front Overlay + 9 [3/8"]





11.7 [⁷/₁₆"]

15.5 [5/8"]

9.5 [³/₈"]

203.5

Dimensions in millimeters, approximate fractional inch equivalents as noted.

Min. 14

Top panel

Min. 12.7

[1/2"]

= ICW - 31 [1 1/4"]

Inside Cabinet Width (ICW) Hinges

Slides

Kitchens

Doors

Kitchen Accessories

Plywood Melamine

Veneer Edgebanding

Laminate

Solid Surface

Closets

Furniture Hardware

Pulls & Knobs

Lighting

Grommets

Locks, Lock Systems

Molding, Carvings

Tools

Adhesives Solvents

Zargen 6100 System

Kitchens

Doors

Kitchen

Hinges

Accessories

Description

• Designed for use with Systems 6034, 6035, 6036, 6026, 6136, and 6236

- · Easy to construct
- · Allows end user to customize storage space
- Includes convenient rail dividers
- · Available in white

Front railing clip

Back railing clip

Screw-on

Dowelled

Slides

Plywood Melamine

Edgebanding

Laminate

Solid

Closets

Hardware

Pulls Knobs

Lighting

Grommets

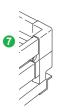
Locks, Lock **Systems**

Molding, Carvings

Tools

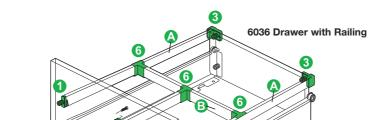
Adhesives Solvents Abrasives

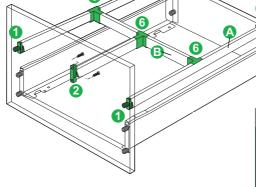
Chemicals Staples Screws



Stacking corner

bracket





Back railing clip

Divider railing clip

Dowelled

Front partition clip
Screw-on



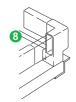
Back partition clip

Screw-on





Corner bracket







ID	Description	Length	Ref#	Order Number
	270 (10 5⁄8")	6100-02 265 (10 7/16")	25-712	
	Zargen 6100-02	350 (13 3⁄4")	6100-02 345 (13 9/16")	25-698
	Side Railing	400 (15 3⁄4")	6100-02 395 (15 9/16")	25-714
		510 (20 1/16")	6100-02 505 (20")	25-720
		550 (21 5/8")	6100-02 545 (21 3⁄8")	25-722
В	Zargen 6100-02 Divider Railing	*Railing length 1000 (39 3/8")	6100-02 1000 (39 3/8")	25-726

	Pendaflex - File Railing System				
ID	Description	Ref#	Order Number		
1	Side Rails 470	01692-05	25-852		
1	Side Rails 510		25-854		
1	Side Rails 550		25-856		
2	File Bar		25-858		
3	Lateral File Clip		25-860		

ID	Description	Ref#	Order Number
1	Front railing clip, dowelled	6150/01	25-728
2	Front partition clip, screw-on	6150/HF 4.2	25-810
3	Back railing clip, dowelled	6150/02	25-746
4	Back railing clip, screw-on	6150/03	25-730
5	Back partition clip, screw-on	6150-20/4.2	25-812
6	Divider railing clip	6180/01	25-732
7	Stacking corner bracket	6190/HDD	25-738
8a	Corner bracket, left hand	6190/01	25-734
8b	Corner bracket, right hand	6190/02	25-736



Zargen 6200 System

Kitchens

Doors

Kitchen Accessories

Hinges

Drawer Slides

Plywood Melamine

Veneer Edgebanding

Laminate

Solid Surface

Closets

Furniture

Pulls

Knobs Lighting

Grommets

Locks,

Lock **Systems**

Molding, Carvings

Tools

Adhesives Solvents

Chemicals Staples Screws

Description

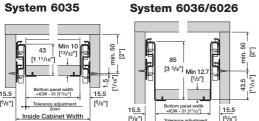
- Integrated drawer slide and drawer side
- Self-closing feature with 60 mm (2 3/8") closing range
- Built-in drawer front bumpers
- · Quick assembly through dowelled and integrated front fixing brackets
- White baked-on epoxy finish
- Tolerance adjustment 2 mm (3/32")
- LOAD capacity: 100 lbs.
- Adjustment: Height (± 2 mm), Side (± 1.5 mm)

ORDER NUMBERS

270 mm (10")	25-764
350 mm (14")	
400 mm (16")	
510 mm (20")	25-774
550 mm (22")	25-776

Inside Cabinet Width

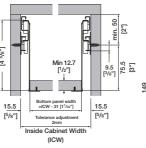


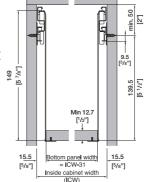


Slide Length	Drawer Extension		
Silde Lerigiri	Single Stop	Double Stop	
270 (10 5/8")	200 (7 7/8")	-	
350 (13 3/4")	280 (11")	-	
400 (15 3/4")	300 (11 13/16")	314 (12 3⁄8")	
440 (17 3/8")	340 (13 3⁄8")	354 (13 15/16")	
470 (18 1/2")	370 (14 9/16")	384 (15 1/8")	
510 (20 1/16")	410 (16 1/8")	424 (16 11/16")	
550 (21 5⁄8")	450 (17 11/16")	464 (18 1/4")	

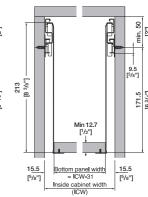
117 [4 5/8"] (ICW)

System 6136





System 6236



System 6436

6200 Member Installation

- 1. Attach clip to left cabinet member to prevent full extension member from slipping.
- 2. Mount cabinet member of the drawer slide (System 6035, 6026, 6036, 6136, 6236 or 6436) according to installation measurements.
- 3. Install full extension slide member by simple insertion.
- 4. Insert drawer, pull-out or shelf.

Integra Quick Pencil Drawer

Kitchens

Description

Doors

- · Metal drawer system
- · Color: white

Kitchen Accessories

- Single extension, height 53 mm (2-1/16")
- LOAD capacity 100 lbs.
- Installation width 15.5 mm (5/8")

ORDER NUMBERS

350 mm (14").....26-319

400 mm (16").....26-321

450 mm (18").....26-323

500 mm (20").....26-325

550 mm (22").....26-327

Screw-on bottom

Drawei Slides

Hinges



Plywood

Melamine

Veneer Edgebanding

Laminate

Solid

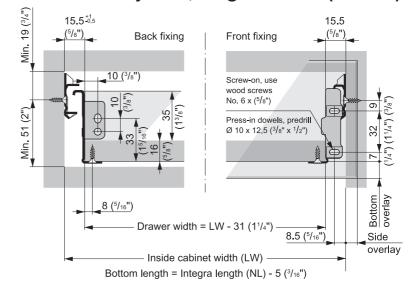
Closets

Furniture Hardware

> Pulls Knobs

Lighting

Metal drawer system, height 53 mm (2-1/16")



Grommets

Locks, Lock Systems

Molding, Carvings

Tools

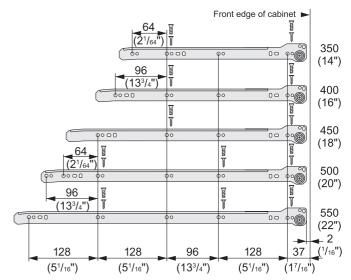
Adhesives Solvents Abrasives

Chemicals Staples Screws

Front Fixing Bracket ORDER NUMBERS

Screw-onright 26-313 right 26-313 Press-in dowels left 26-351 right 26-353



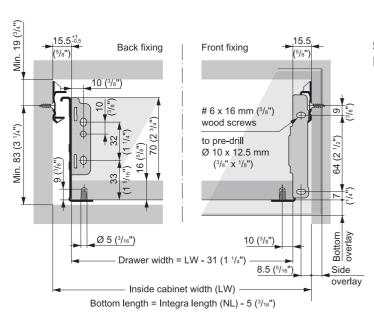


Metal drawer system, height 85 mm (3-3/8")

Integra Quick



		F	Front edge of ca	binet -	
	64				
	(21/64")	0000	φο 00		350
	96				(14")
	(13 ³ / ₄ ")				400
[6000	оо —	00 00		(16")
	9000	00	00	•••	450
64					(18")
(21/64")		00	00	00	500
96	F				(20")
(13 ³ / ₄ ")					550
6000	0	00	00	••	(22")
				-	2
128	128	96	128	37	(¹ / ₁₆ ")
(5 ¹ / ₁₆ ")	(5 ¹ / ₁₆ ")	(133/4")	(51/16")	(17/16	')



Description

- · Metal drawer system
- · Color: white
- Single extension, height 85 mm (3-3/8")
- LOAD capacity 100 lbs.
- Installation width 15.5 mm (5/8")
- Snap-in bottom



ORDER NUMBERS

350 mm (14")	26-431
400 mm (16")	26-433
450 mm (18")	26-435
, ,	26-437
` '	26-439

Cover Caps

20 pieces26-399

Front Fixing Click-on ORDER NUMBERS

Screw-on	left	26-405	right	26-407
Press-in dowels	left	26-401	riaht	26-403

Front Fixing Slide-on ORDER NUMBERS

Screw-on	left	26-413	right 26-415
Press-in dowels	left	26-357	right 26-359

Integra Quick with screw-less assembly

FOR EASY AND
TIMESAVING
BOTTOM
MOUNTING



Kitchens

Doors

Kitchen Accessories

Hinges

Drawer Slides

Plywood Melamine

Veneer Edgebanding

Laminate

Solid Surface

Closets

Furniture

Pulls & Knobs

Lighting

Grommets

Locks, Lock Systems

Molding, Carvings

Tools

Adhesives Solvents Abrasives

Integra Quick 9313

Metal drawer system, height 149 mm (5-3/8")

Kitchens

Doors

Kitchen Accessories

Hinges

Description



· Color: white

- Single extension, height 149 mm (5-3/8")
- LOAD capacity 100 lbs.

· Metal drawer system

Installation width 15.5 mm (5/8")

Snap-in bottom mounting

Slides

Plywood Melamine

Veneer Edgebanding

Laminate

Solid Surface

Closets

Furniture Hardware

Pulls

Knobs Lighting

Grommets

Molding, Carvings

Locks.

Lock Systems

Tools

Adhesives Solvents Abrasives

Chemicals Staples Screws ORDER NUMBERS

350 mm (14").....26-455 400 mm (16").....26-457 450 mm (18").....26-459 500 mm (20").....26-461 550 mm (22").....26-463





Integra Full Extension

Full extension components for sides with height 53 mm, 85 mm, 117 mm, and 149 mm

Description

• Full extension components for sides with height 53 (2-1/16"), 85 (3-3/8"), 117 (4-5/8"), and 149 (5-7/8")

- · Color: white
- LOAD capacity 100 lbs.
- Installation width 15.5 mm (5/8")



ORDER NUMBERS

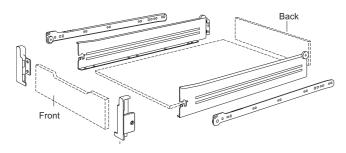
350 mm (14")	26-471
400 mm (16")	26-473
450 mm (18")	
500 mm (20")	
550 mm (22")	

Integra Interior Drawer

Front fixing adapters for heights 85 mm (3-3/8") and 149 mm(5-7/8")

Description

- · Front fixing adapters for interior drawers
- · Color: white
- Screw-on



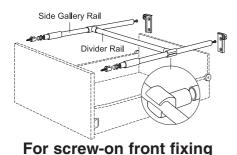


for 85 mm height26-139 for 149 mm height26-453



G*GRASS

Adjustable Gallery Rail System



Consists of:

- 2 Side Gallery Rails
- · 2 Front fixing parts
- · 2 Back fixing parts

2 Cover caps



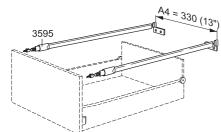
Divider clip26-165

ORDER NUMBERS (Drawer Length)

500 mm (20").....26-171 550 mm (22").....26-173

Drawer Slides

File Railing





Integra File

Consists of:

- 2 Side Gallery Rails
- 2 Front fixing parts
- 2 Back fixing parts
- 2 Cover caps



(Drawer Length) 500 mm (20")......26-175 550 mm (22")......26-177

. .

Predrilling of fixings positions for Integra front fixing and Integra Quick bottom mounting

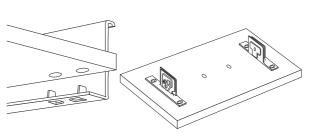


Including:

- Jia
- Marker Ø 5 mm (3/16")
- Marker Ø 10 mm (3/8")



Integra Drilling Jig

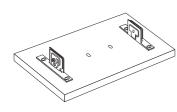


Drilling jig......26-219

For Front Fixing 9105 / 9205 / 9305 Including:

- · Left part
- · Right part
- · 4 Marker tips

Order number26-217







Integra Marker Jigs

For Front Fixing 9005

Including:

- · Left part
- · Right part
- 4 Marker tips

Order number26-215



Kitchens

Doors

Kitchen Accessories

Hinges

Plywood

Melamine

Veneer Edgebanding

Laminate

Solid Surface

Closets

Cioseis

Furniture Hardware

Pulls & Knobs

Lighting

Grommets

Locks, Lock Systems

Molding, Carvings

Tools

Adhesives Solvents Abrasives



1702 Drawer Slide

Kitchens

Doors

Kitchen

Accessories

Description

- White under-mount
- · Self & Parallel-closing
- 100 lb. Capacity
- Double stop
- · Packed 25 pair with screws

Hinges

Drawer Slides

Plywood Melamine

Veneer Edgebanding

Laminate

Solid Surface

Closets

Furniture Hardware

> Pulls & Knobs

Lighting

Grommets

Locks, Lock Systems

Molding, Carvings

Tools

Adhesives Solvents Abrasives

Chemicals Staples Screws

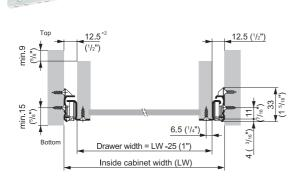
ORDER NUMBERS

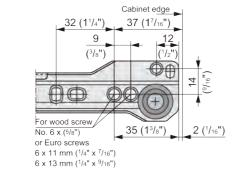
12"	26-302	20"	26-310
14"	26-304	22"	26-312
16"	26-306		

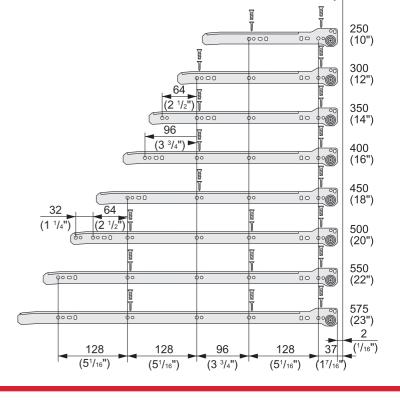
18".....26-308





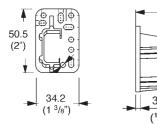


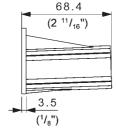




Rear Mount Bracket for 1702







ORDER NUMBERS
Screw-mount......left 26-290......right 26-292
(ABS copolymer)

G*GRASS

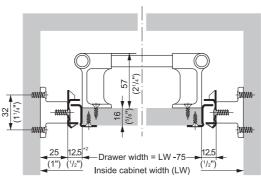
Most of the merchandise in this catalog is available in all Hardware Imagination-Tech locations. If your selection isn't available at the store nearest you, we'll gladly order it from one of the other stores or through special order.



To provide side clearance for interior drawers and Pull-out shelves.

Symmetrical Distance Block







Kitchen Accessories

Kitchens

Doors

Hinges

Drawer Slides

Plywood Plastic, white.....25-312

Melamine

Edgebanding

Laminate

Veneer

Solid Surface

Closets

Furniture

Hardware

Pulls Knobs

Lighting

Grommets

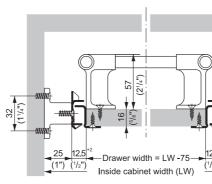
Locks, Lock **Systems**

Molding, Carvings

Tools

Adhesives Solvents Abrasives

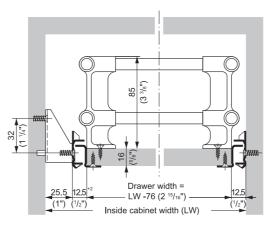
Chemicals Staples Screws



To provide side clearance for interior drawers and Pull-out shelves.

Asymmetrical Distance Block







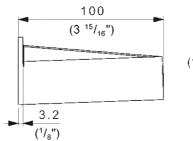
Plastic, white.....25-340

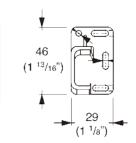
Rear Mount Socket

4" Rear Mount Socket for Integra For single extension slide

ORDER NUMBERS Left..... 26-296 Right..... 26-298







DWD-Dynamic-XP Drawer Set

Kitchens

1 Set consists of

Doors

• DWD XP drawer sides height 95 mm (3-3/4"), left and right with cover caps

Kitchen Accessories

- Dynamic XP full extension slides 100 lbs. or 135 lbs. depending on drawer size
- Screw-on front fixings (for both left & right)
- Hinges · self-close / soft-close
 - Adapters for wooden drawer back

Drawei Slides

Plywood Melamine

Veneer

Edgebanding

Laminate

Solid

Closets

Furniture Hardware

> Pulls Knobs

Lighting

Grommets

Locks Lock Systems

Molding, Carvings

Tools

Adhesives Solvents Abrasives

Chemicals Staples Screws 1



- 1 Double wall steel drawer sides, left and right with cover caps
- 2 Screw-on front fixing brackets
- Adapter set for wooden drawer back height 86 mm (3-3/8")
- 4 Dynamic XP full extension slides



Alumetallic



Stainless

Benefits

- · Optional logistics and storing
- Easy, convenient ordering and storage
- · User-friendly front adjustment
- · Quick and easy assembly

Features

- Identical drawer profile for various LOAD ratings and add-on system
- Set packaging
- 2-dimensional front adjustment
- · Knock-in or screw-on bottom mounting

ORDER NUMBERS

Steel

350 mm (13-3/4"), Cap. 110 lbs......25-508......25-004 400 mm (15-3/4"), Cap. 110 lbs......25-510......25-006 450 mm (17-11/16"), Cap. 110 lbs......25-512.......25-008 500 mm (19-11/16"), Cap. 110 lbs......25-514......25-010 550 mm (21-5/8"), Cap. 110 lbs......25-516.......25-012

Front Fixing Bracket:

	3				
with	dowels			 25-	502
with	expandable of	vob	vels	 25-	504



Inset drawer front profile with front fixings

DWD XP Inset Drawer


Description

Aluminum front profile and ABS front fixings

Consisting of

- Front profile for inset drawer (cut to size)
- · Front fixings left/right with screws





ORDER NUMBERS

Soft-close, 135 lbs.


Dynamic XP Full Extension Slide

Description

· Concealed, ball bearing full extension slide for DWD XP

Consisting of

• Dynamix XP 175 lbs. full extension slides, left and right



Full Extension Slide ORDER NUMBERS



G*GRASS

G*GRASS

Front Drilling Jig

Description: Front drilling jig for DWD-XP front fixing, railings and add-on systems

Features: Drilling tool for drawer front

Benefits: Easy and precise positioning of front fixing

Order Number 25-998



DWD XP Mounting Aids

Marker Jig

Description: Set of marker jigs for DWD-XP front fixing

Features: Marker tool for drawer front

Benefits: Easy and precise positioning of screw-on front fixing

Order Number 25-994

Kitchens

Doors

Kitchen Accessories

Hinges

Drawer Slides

Plywood Melamine

Veneer

Edgebanding

Laminate

Solid

Surface

Closets

Furniture

Pulls & Knobs

Lighting

Grommets

Locks, Lock Systems

Molding, Carvings

Tools

Adhesives Solvents Abrasives

Pot & Pan Drawer Set

Kitchens

1 Set consists of

Doors

Kitchen Accessories

Hinges

Drawer

Slides

Plywood Melamine

- DWD XP drawer sides height 95 mm (3-3/4"), left and right with cover caps
- Dynamic XP full extension slides 100 lbs.
- Screw-on front fixings (for both left & right)
- Self-close / soft-close
- Pot drawer adapter set for wooden drawer back
- · Adapters for wooden drawer back
- Magic Twin brackets screw-on version (for both left and right)
- Magix Twin profiles





Alumetallic



Stainless

Veneer Edgebanding

Laminate

Solid Surface

Closets

Furniture Hardware

> Pulls & Knobs

Lighting

Grommets

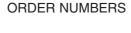
Locks, Lock Systems

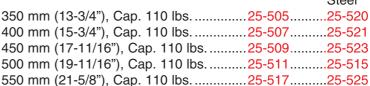
Molding, Carvings


Tools

Adhesives Solvents Abrasives



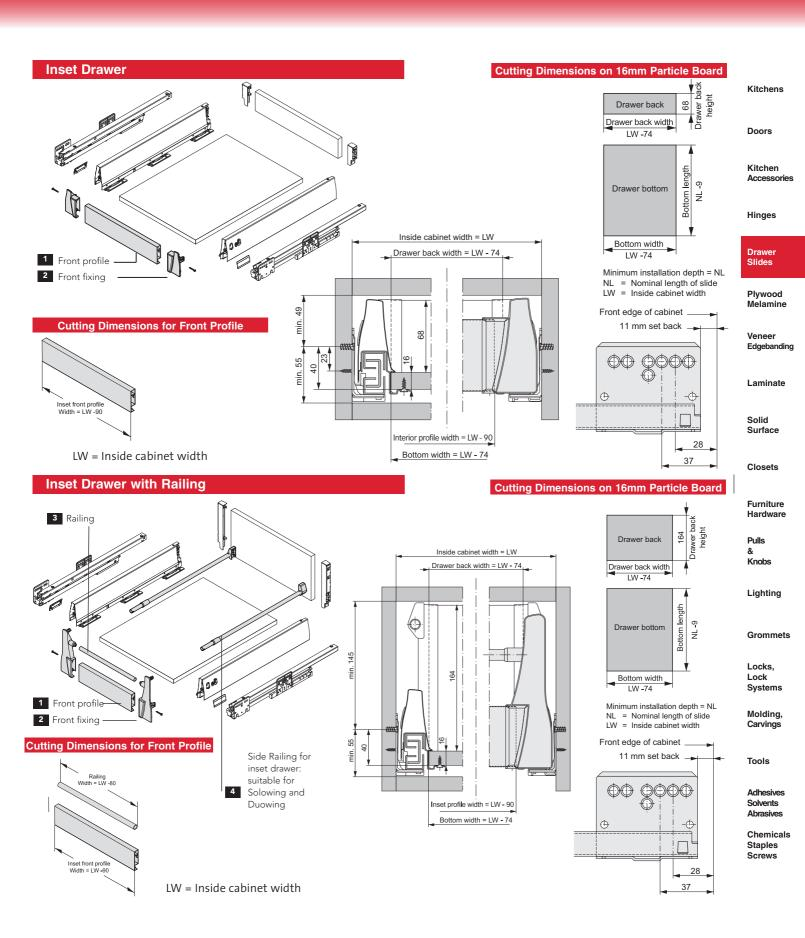






- Double wall steel drawer sides, left and right with cover caps
- Screw-on front fixing brackets
- Adapter set for wooden drawer back height 182 mm (7-3/16")
- 4 Magix Twin add-on profile set, left and right
- 5 Dynamic XP full extension slides 100 lbs.





Magic Twin & Classic Organizing System

Kitchens

Doors

Kitchen

Hinges

Drawei

Slides

Accessories

Side Wing

Steel profiles for additional storage in the drawer

Magic Twin and Classic Dividing Set -

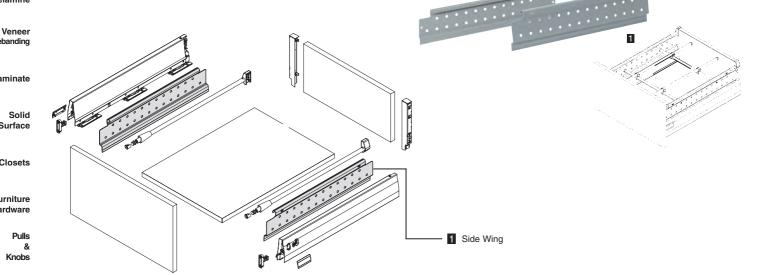
Side and Divider Rails for Magic Twin and Magic Classic (to be cut to size)

ORDER NUMBERS Side Wing

400 mm (15-3/4")...... 25-590 450 mm (17-11/16")...... 25-592 500 mm (19-11/16")...... 25-594 550 mm (21-5/8")...... 25-596

Side Wing, Dividing Set





Plywood

Melamine

Edgebanding

Laminate

Solid

Closets

Furniture Hardware

> Pulls Knobs

Lighting

Grommets

Locks, Lock Systems

Molding, Carvings

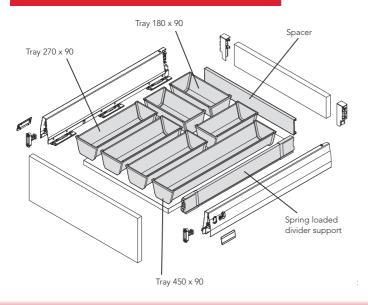
Tools

Adhesives Solvents Abrasives

Chemicals Staples Screws

Magic Sorto

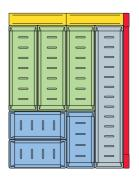




Consisting of:

- 1 Sorto trays 450 x 90 mm
- 3 Sorto trays 270 x 90 mm
- 3 Sorto trays 180 x 90 mm
- 2 Spacer 180 mm
- 1 Divider Support





Magic Tray Set: Size: 520 mm Tray Set Order Number.....25-900

00000

0000

0 00000 0

00 0

0ф

00

64

00 00

000 00 00

0 od

128

oφ

00

00 00

00

00 0

0

0 00

96

Description

- Extended Self-closing
- · High quality epoxy coating
- Extra 32 mm installation holes

250

300

350

400

450

500

550

00 0 0

00 0 0

00 0

ر د به رص ص مه د ه

0 0 0

00 0

00 00

128

35

• 75 lb. capacity

Samet Econo Slides

ORDER NUMBERS

12" (300 mm)......25-552 18" (450 mm)..... 25-558

14" (350 mm)......25-554 20" (500 mm)..... 25-560

22" (550 mm)..... 25-562 16" (400 mm)......25-556

Screw Size 6 x 1/2"

Order no. 19-664

Bulk Pack 25 Pair

(no screws)

00 00 00 0φ 96

0 0

0 00

128

MADE IN **EUROPE**

MOUNTING FEATURES

12.5 Closets

Solid Surface

Furniture

Kitchens

Doors

Kitchen Accessories

Hinges

Drawer Slides

Plywood Melamine

Veneer

Edgebanding

Laminate

Pulls

Knobs

Lighting

Grommets

Locks,

Lock **Systems**

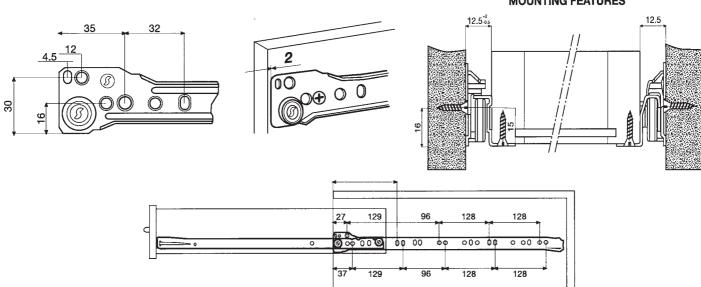
Molding, Carvings

Tools

Adhesives Solvents

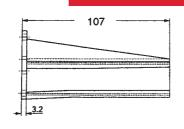
Abrasives Chemicals Staples

Screws



Rear Mount Bracket for Samet





Order number (pair) 26-914

Stainless Steel Double Wall Undermount Soft-Close

Kitchens

Doors

Kitchen Accessories

Hinges

Drawer Slides

Plywood Melamine

Veneer Edgebanding

Laminate

Solid Surface

Closets

Furniture Hardware

> Pulls & Knobs

Lighting

Grommets

Locks, Lock Systems

Molding, Carvings

Tools

Adhesives Solvents Abrasives

Chemicals Staples Screws Concealed, Full Extension

• Dynamic LOAD Capacity: 40kg

• Finish: Stainless Steel

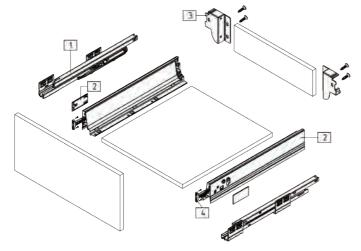
• Tool Free Assembly And Removal Of Drawer

• Silent System Guarantees Smooth Run Without Noise

• Up & Down Adjustment, Left & Right Adjustment



ORDER NUMBER	DESCRIPTION
25-505D-SS	14" DOUBLE-WALL FULL EXTENSION SLIDE
25-507D-SS	16" DOUBLE-WALL FULL EXTENSION SLIDE
25-509D-SS	18" DOUBLE-WALL FULL EXTENSION SLIDE
25-511D-SS	20" DOUBLE-WALL FULL EXTENSION SLIDE
25-516D-SS	22" DOUBLE-WALL FULL EXTENSION SLIDE



KIT INCLUDES:

- #1 SLIDES LEFT / RIGHT
- #2 DRAWER SIDES
- #3 BACK FIXING BRACKETS LEFT / RIGHT
- #4 FRONT FIXING BRACKET LEFT / RIGHT
- #5 COVER CAPS LEFT / RIGHT



Stainless Steel Double Wall Undermount Soft-Close

Concealed, Full Extension

• Dynamic LOAD Capacity: 40kg

Finish: Stainless Steel

Tool Free Assembly And Removal Of Drawer

Silent System Guarantees Smooth Run Without Noise

• Up & Down Adjustment, Left & Right Adjustment

Kitchen Accessories

Kitchens

Doors

Hinges

Drawer Slides

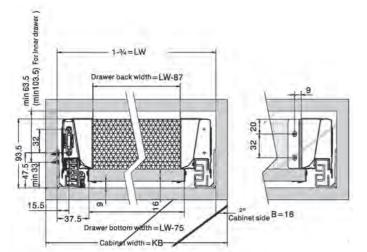
Plywood

Melamine

Veneer Edgebanding

Laminate

Solid Curface



NL=Nominal Slide Length LT=Internal cabinet Depth LT=NL+3

Gabinet edge

37

Standard drawer

Drawer front Dimensions

16 LW-87

Vood back panel

18 Wood bottom

Wood bottom

Inobs

Inops

MEASUREMENTS SHOWN FOR 16mm BOARD

NL

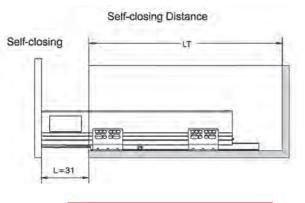
350

400

450

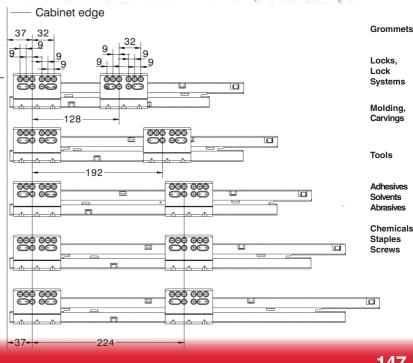
500

550



For 18mm Board
Use the following
Drawer Bottom Width = LW92





Stainless Steel Double Wall Undermount Soft-Close

Kitchens

Doors

Kitchen Accessories

Hinges

Drawer Slides

Plywood Melamine

Veneer Edgebanding

Laminate

Solid Surface

Closets

Furniture Hardware

> Pulls & Knobs

Lighting

Grommets

Locks, Lock Systems

Molding, Carvings

Tools

Adhesives Solvents Abrasives

Chemicals Staples Screws Concealed, Full Extension

• Dynamic LOAD Capacity: 40kg

• Finish: Stainless Steel

• Tool Free Assembly And Removal 0f Drawer

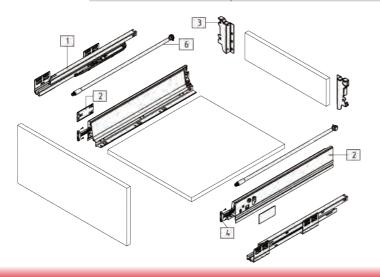
Silent System Guarantees Smooth Run Without Noise

• Up & Down Adjustment, Left & Right Adjustment



Note: Raile & Raile & Recarts Acre Chrome Righted Plated. Picture Scrive Is Early Is Hall Reputation Only

ORDER NUMBER	DESCRIPTION
25-505DR-SS	14" DOUBLE-WALL FULL EXTENSION SLIDE WITH SINGLE RAILING
25-507DR-SS	16" DOUBLE-WALL FULL EXTENSION SLIDE WITH SINGLE RAILING
25-509DR-SS	18" DOUBLE-WALL FULL EXTENSION SLIDE WITH SINGLE RAILING
25-511DR-SS	20" DOUBLE-WALL FULL EXTENSION SLIDE WITH SINGLE RAILING
25-516DR-SS	22" DOUBLE-WALL FULL EXTENSION SLIDE WITH SINGLE RAILING



KIT INCLUDES:

- #1 SLIDES LEFT / RIGHT
- #2 DRAWER SIDES
- #3 BACK FIXING BRACKETS LEFT / RIGHT
- #4 FRONT FIXING BRACKET LEFT / RIGHT
- #5 COVER CAPS LEFT / RIGHT
- #6 SIDE RAILS LEFT / RIGHT



Stainless Steel Double Wall Undermount Soft-Close

• Concealed, Full Extension

• Dynamic LOAD Capacity: 40kg

Finish: Stainless Steel

• Tool Free Assembly And Removal Of Drawer

Silent System Guarantees Smooth Run Without Noise

• Up & Down Adjustment, Left & Right Adjustment

37 32

Drawer Slides

Kitchens

Doors

Kitchen

Hinges

Accessories

Plywood Melamine

Veneer Edgebanding

Laminate

Solid Surface

Closets

Furniture

Hardware

& Knobs

Lighting

Grommets

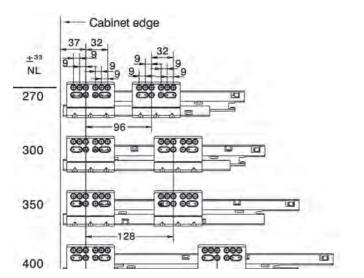
Locks, Lock Systems

Molding, Carvings

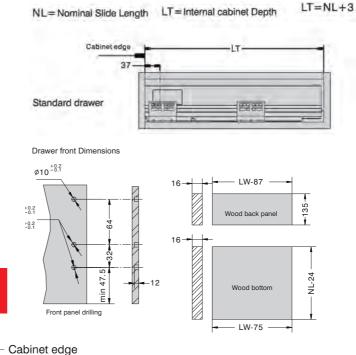
Tools


Adhesives Solvents Abrasives

Chemicals Staples Screws



MEASUREMENTS SHOWN FOR 16mm BOARD





Stainless Steel Double Wall Undermount Soft-Close

Kitchens

Doors

Kitchen Accessories

Hinges

Drawer Slides

Plywood Melamine

Veneer Edgebanding

Laminate

Solid Surface

Closets

Furniture Hardware

> Pulls & Knobs

Lighting

Grommets

Locks, Lock Systems

Molding, Carvings

Tools

Adhesives Solvents Abrasives

Chemicals Staples Screws • Concealed, Full Extension

Dynamic LOAD Capacity: 40kg

• Finish: Stainless Steel

Tool Free Assembly And Removal 0f Drawer

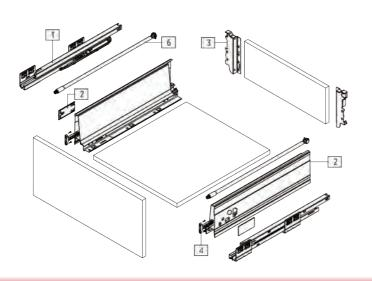
• Silent System Guarantees Smooth Run Without Noise

• Up & Down Adjustment, Left & Right Adjustment



Note: Rails & Rear Brackets Are Chrome Plated. Picture Shown Is For Visual Representation Only

ORDER NUMBER	DESCRIPTION
25-507DR2-SS	16" DOUBLE-WALL FULL EXTENSION SLIDE WITH DOUBLE RAILING
25-511DR2-SS	20" DOUBLE-WALL FULL EXTENSION SLIDE WITH DOUBLE RAILING
25-516DR2-SS	22" DOUBLE-WALL FULL EXTENSION SLIDE WITH DOUBLE RAILING



KIT INCLUDES:

- #1 SLIDES LEFT / RIGHT
- #2 DRAWER SIDES
- #3 BACK FIXING BRACKETS LEFT / RIGHT
- #4 FRONT FIXING BRACKET LEFT / RIGHT
- #5 COVER CAPS LEFT / RIGHT
- #6 2 SIDE RAILS LEFT / RIGHT



Stainless Steel Double Wall Undermount Soft-Close

Concealed, Full Extension

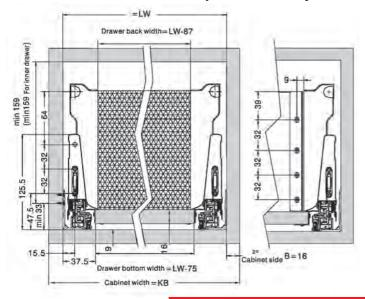
Dynamic LOAD Capacity: 40kg

Finish: Stainless Steel

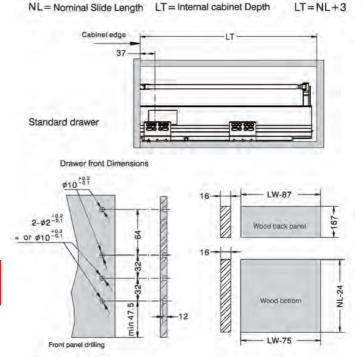
Tool Free Assembly And Removal 0f Drawer

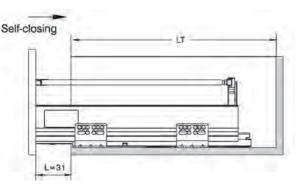
Silent System Guarantees Smooth Run Without Noise

Up & Down Adjustment, Left & Right Adjustment



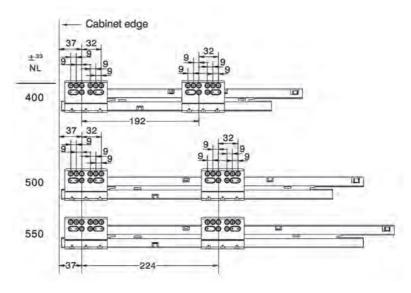
MEASUREMENTS SHOWN FOR 16mm BOARD





For 18mm Board Use the following **Drawer Bottom Width = LW-**92





Kitchens

Doors

Kitchen Accessories

Hinges

Drawer Slides

Plywood Melamine

Veneer Edgebanding

Laminate

Solid Surface

Closets

Furniture Hardware

Pulls Knobs

Lighting

Grommets

Locks, Lock **Systems**

Molding, Carvings

Tools

Adhesives Solvents Abrasives

Stainless Steel Double Wall Undermount Soft-Close

Kitchens

Doors

Kitchen Accessories

Hinges

Drawer Slides

Plywood Melamine

Veneer Edgebanding

Laminate

Solid Surface

Closets

Furniture Hardware

> Pulls & Knobs

Lighting

Grommets

Locks, Lock Systems

Molding, Carvings

Tools

Adhesives Solvents Abrasives

Chemicals Staples Screws • Concealed, Full Extension

Dynamic LOAD Capacity: 40kg

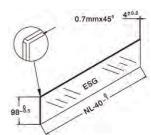
• Finish: Stainless Steel

Tool Free Assembly And Removal Of Drawer

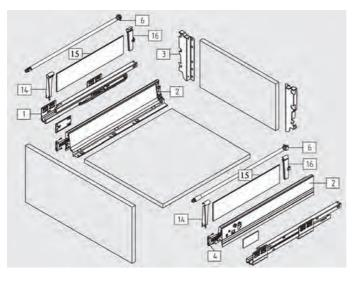
• Silent System Guarantees Smooth Run Without Noise

• Up & Down Adjustment, Left & Right Adjustment





ORDER NUMBER	DESCRIPTION
25-507DG-SS	16" DOUBLE-WALL FULL EXTENSION SLIDE WITH SINGLE RAILING & GLASS SIDES
25-509DG-SS	18" DOUBLE-WALL FULL EXTENSION SLIDE WITH SINGLE RAILING & GLASS SIDES
25-511DG-SS	20" DOUBLE-WALL FULL EXTENSION SLIDE WITH SINGLE RAILING & GLASS SIDES
25-516DG-SS	22" DOUBLE-WALL FULL EXTENSION SLIDE WITH SINGLE RAILING & GLASS SIDES



KIT INCLUDES:

- #1 SLIDES LEFT / RIGHT
- #2 DRAWER SIDES & COVER CAPS
 LEFT / RIGHT
- #3 BACK FIXING BRACKETS LEFT / RIGHT
- #4 FRONT FIXING BRACKET LEFT / RIGHT
- #6 SIDE RAILS LEFT / RIGHT
- #14 FRONT ADAPTER FOR GLASS
- #15 GLASS BOXED SIDE LEFT/RIGHT
- #16 REAR ADAPTER FOR GLASS



Stainless Steel Double Wall Undermount Soft-Close

Concealed, Full Extension

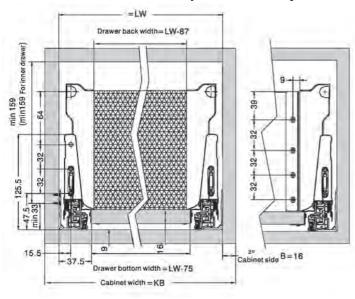
Dynamic LOAD Capacity: 40kg

Finish: Stainless Steel

Tool Free Assembly And Removal 0f Drawer

Silent System Guarantees Smooth Run Without Noise

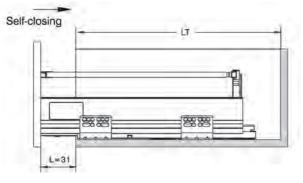
Up & Down Adjustment, Left & Right Adjustment



Cabinet edge 37 Standard drawer Drawer front Dimensions Ø10 -0.1 LW-87 2-02-0.1 187 Wood back pane " or Ø10 -0.1 64 NL-24 Wood bottom

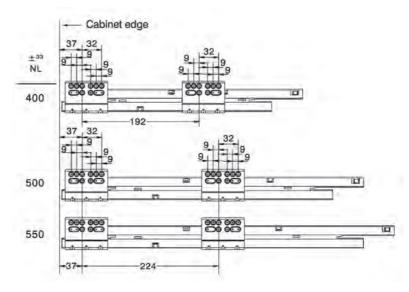
NL= Nominal Slide Length LT= Internal cabinet Depth

Measurements Shown For 16mm Board



For 18mm Board Use the following **Drawer Bottom Width = LW-92**





Front panel drilling

Kitchens

Doors

Kitchen Accessories

Hinges

Drawer Slides

Plywood

LT=NL+3

LW-75

Melamine

Veneer Edgebanding

Laminate

Solid Surface

Closets

Furniture Hardware

Pulls Knobs

Lighting

Grommets

Locks, Lock **Systems**

Molding, Carvings

Tools

Adhesives Solvents Abrasives

Stainless Steel Double Wall Undermount Soft-Close

Kitchens

Doors

Kitchen Accessories

Hinges

Drawer Slides

Plywood Melamine

Veneer Edgebanding

Laminate

Solid Surface

Closets

Furniture Hardware

> Pulls & Knobs

Lighting

Grommets

Locks, Lock Systems

Molding, Carvings

Tools

Adhesives Solvents Abrasives

Chemicals Staples Screws • Concealed, Full Extension

Dynamic LOAD Capacity: 40kg

• Finish: Stainless Steel

Tool Free Assembly And Removal 0f Drawer

• Silent System Guarantees Smooth Run Without Noise

• Up & Down Adjustment, Left & Right Adjustment

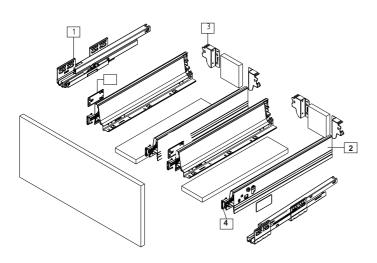


ORDER NUMBER

DESCRIPTION

25-500

20" DOUBLE-WALL SINK DRAWER FULL EXTENSION SLIDE



KIT INCLUDES:

- #1 SLIDES LEFT / RIGHT
- #2 DRAWER SIDES & COVER CAPS LEFT / RIGHT
- #3 BACK FIXING BRACKETS LEFT / RIGHT
- #4 FRONT FIXING BRACKET LEFT / RIGHT



Stainless Steel Double Wall Undermount Soft-Close

Concealed, Full Extension

Dynamic LOAD Capacity: 40kg

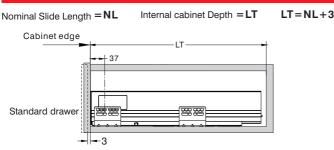
Finish: Stainless Steel

Tool Free Assembly And Removal 0f Drawer

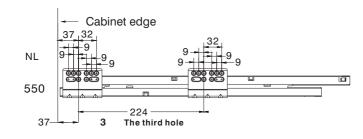
Silent System Guarantees Smooth Run Without Noise

Up & Down Adjustment, Left & Right Adjustment

(mm) Installation Dimensions

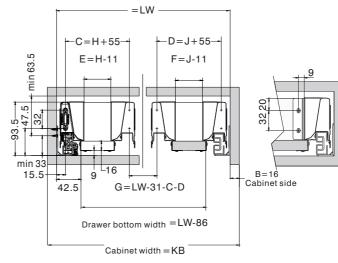


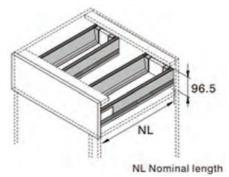
Screw Positions of the Slides



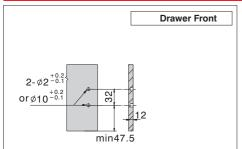
(mm) Installation Dimensions

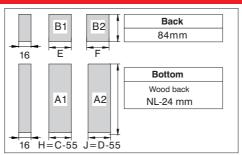
LW = Internal Cabinet Width





(mm) Drawer Front, Back and Bottom Dimensions





Cabinet width LW Internal cabinet width NI Nominal length

Kitchens

Doors

Kitchen Accessories

Hinges

Drawer

Slides

Plywood Melamine

Veneer Edgebanding

Laminate

Solid Surface

Closets

Furniture

Pulls Knobs

Lighting

Grommets

Locks, Lock **Systems**

Molding, Carvings

Tools

Adhesives Solvents Abrasives

Stainless Steel Double Wall Undermount Soft-Close

Stainless Steel Under mount Soft Close Accessories

Kitchens

Doors

Kitchen Accessories

Hinges

Drawer Slides

Plywood Melamine

Veneer Edgebanding

Laminate

Solid Surface

Closets

Furniture Hardware

> Pulls & Knobs

Lighting

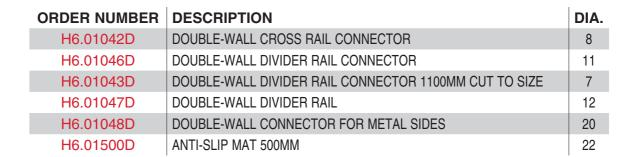
Grommets

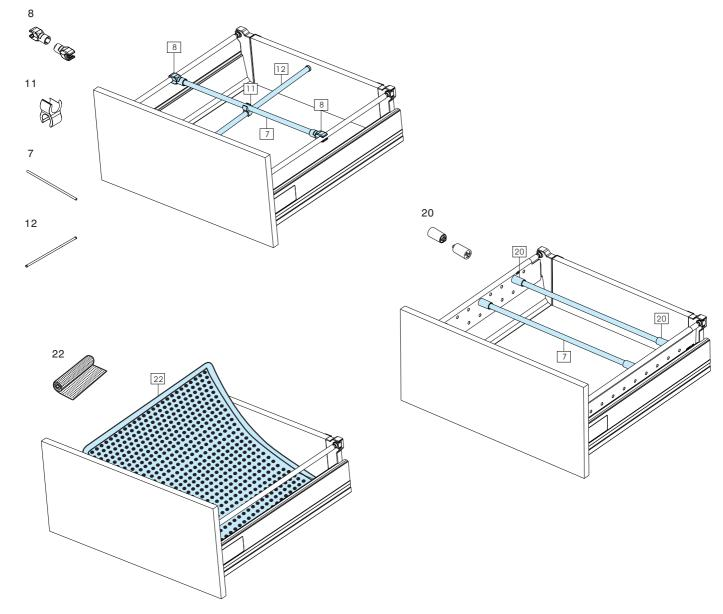
Locks, Lock Systems

Molding, Carvings

Tools

Adhesives Solvents Abrasives















Double Wall Undermount Soft-Close

Kitchens

Doors

Kitchen Accessories

Hinges

Drawer Slides

Plywood Melamine

Veneer Edgebanding

Laminate

Solid Surface

Closets

Furniture Hardware

> Pulls & Knobs

Lighting

Grommets

Locks, Lock Systems

Molding, Carvings

Tools

Adhesives Solvents Abrasives

Chemicals Staples Screws Concealed, Full Extension

• Dynamic LOAD capacity: 40kg

• Finish: Metallic Grey

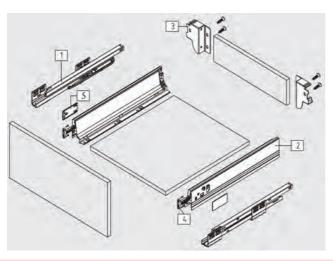
Tool Free Assembly and Removal of Drawer

Silent System Guarantees Smooth Run Without Noise

• Up & Down Adjustment, Left & Right Adjustment



ORDER NUMBER 25-505D 14" DOUBLE-WALL FULL EXTENSION SLIDE 25-512D 18" DOUBLE-WALL FULL EXTENSION SLIDE 25-514D 20" DOUBLE-WALL FULL EXTENSION SLIDE 25-516D 22" DOUBLE-WALL FULL EXTENSION SLIDE



KIT INCLUDES:

- #1 SLIDES LEFT / RIGHT
- #2 DRAWER SIDES
- #3 BACK FIXING BRACKETS LEFT / RIGHT
- #4 FRONT FIXING BRACKET LEFT / RIGHT
- #5 COVER CAPS LEFT / RIGHT



Double Wall Undermount Soft-Close

Concealed, Full Extension

• Dynamic LOAD capacity: 40kg

• Finish: Metallic Grey

Tool Free Assembly and Removal of Drawer

Silent System Guarantees Smooth Run Without Noise

• Up & Down Adjustment, Left & Right Adjustment

2-02-0.1 Ø10-01 Drawer Slides

Hinges

Kitchens

Doors

Kitchen Accessories

Plywood Melamine

Veneer Edgebanding

NL-24

LW-86

Laminate

Solid Surface

urniture

lardware

hille

(nobs

Lighting

MEASUREMENTS SHOWN FOR 16mm BOARD

Front panel drilling

Cabinet edge

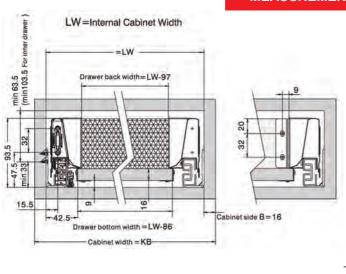
32

37

NL

350

400



Self-closing

LT=NL+3 Closets NL= Nominal Slide Length LT= Internal cabinet Depth Cabinet edge Standard drawer

Grommets

Locks, Lock **Systems**

Molding, Carvings

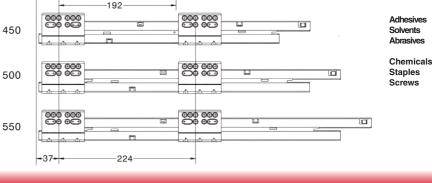
Tools

Adhesives Solvents Abrasives

Staples Screws

For 18mm Board Use the following **Drawer Bottom Width = LW-**92





Double Wall Undermount Soft-Close

Kitchens

Doors

Kitchen Accessories

Hinges

Drawer Slides

Plywood Melamine

Veneer Edgebanding

Laminate

Solid Surface

Closets

Furniture Hardware

> Pulls & Knobs

Lighting

Grommets

Locks, Lock Systems

Molding, Carvings

Tools

Adhesives Solvents Abrasives

Chemicals Staples Screws • Concealed, Full Extension

• Dynamic LOAD capacity: 40kg

• Finish: Metallic Grey

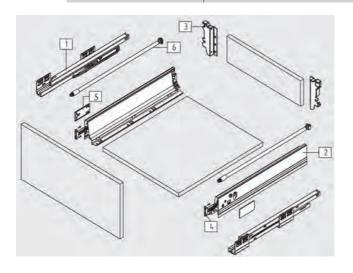
Tool Free Assembly and Removal of Drawer

Silent System Guarantees Smooth Run Without Noise

Up & Down Adjustment, Left & Right Adjustment



ORDER NUMBER	DESCRIPTION
25-509DR	18" DOUBLE-WALL FULL EXTENSION SLIDE WITH SINGLE RAILING
25-511DR	20" DOUBLE-WALL FULL EXTENSION SLIDE WITH SINGLE RAILING
25-516DR	22" DOUBLE-WALL FULL EXTENSION SLIDE WITH SINGLE RAILING



KIT INCLUDES:

- #1 SLIDES LEFT / RIGHT
- #2 DRAWER SIDES
- #3 BACK FIXING BRACKETS LEFT / RIGHT
- #4 FRONT FIXING BRACKET LEFT / RIGHT
- #5 COVER CAPS LEFT / RIGHT
- #6 SIDE RAILS LEFT / RIGHT



Double Wall Undermount Soft-Close

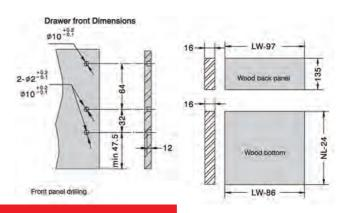
• Concealed, Full Extension

• Dynamic LOAD capacity: 40kg

• Finish: Metallic Grey

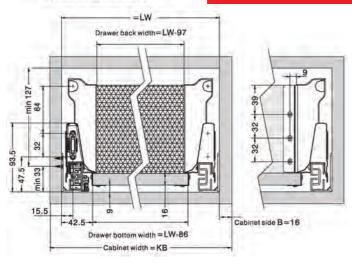
- Tool Free Assembly and Removal of Drawer
- Silent System Guarantees Smooth Run Without Noise
 - Up & Down Adjustment, Left & Right Adjustment

Self-closing LT



LW=Internal Cabinet Width

MEASUREMENTS SHOWN FOR 16mm BOARD



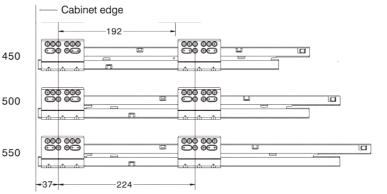
NL=Nominal Slide Length LT=Internal cabinet Depth LT=NL+3

Cabinet edge 37

Standard drawer

For 18mm Board
Use the following
Drawer Bottom Width = LW-92





Kitchens

Doors

Kitchen Accessories

Hinges

Drawer Slides

Plywood

Melamine

Veneer Edgebanding

Laminate

Solid Surface

Closets

Furniture Hardware

Pulls

Knobs

Lighting

Grommets

Locks, Lock Systems

Molding, Carvings

Tools

Adhesives Solvents Abrasives

Double Wall Undermount Soft-Close

Kitchens

Doors

Kitchen Accessories

Hinges

Drawer Slides

Plywood Melamine

Veneer Edgebanding

Laminate

Solid Surface

Closets

Furniture Hardware

> Pulls & Knobs

Lighting

Grommets

Locks, Lock Systems

Molding, Carvings

Tools

Adhesives Solvents Abrasives

Chemicals Staples Screws • Concealed, Full Extension

• Dynamic LOAD capacity: 40kg

• Finish: Metallic Grey

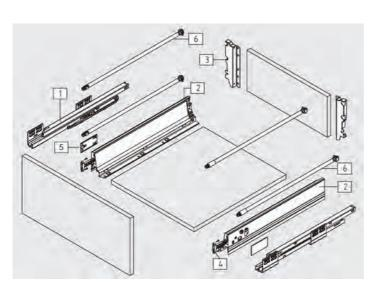
• Tool Free Assembly and Removal of Drawer

Silent System Guarantees Smooth Run Without Noise

• Up & Down Adjustment, Left & Right Adjustment



ORDER NUMBER	DESCRIPTION
25-509DR2	18" DOUBLE-WALL FULL EXTENSION SLIDE WITH DOUBLE RAILING
25-511DR2	20" DOUBLE-WALL FULL EXTENSION SLIDE WITH DOUBLE RAILING



KIT INCLUDES:

- #1 SLIDES LEFT / RIGHT
- #2 DRAWER SIDES
- #3 BACK FIXING BRACKETS LEFT / RIGHT
- #4 FRONT FIXING BRACKET LEFT / RIGHT
- #5 COVER CAPS LEFT / RIGHT
- #6 2 SIDE RAILS LEFT / RIGHT



Double Wall Undermount Soft-Close

• Concealed, Full Extension

• Dynamic LOAD capacity: 40kg

• Finish: Metallic Grey

Tool Free Assembly and Removal of Drawer

Silent System Guarantees Smooth Run Without Noise

• Up & Down Adjustment, Left & Right Adjustment

Drawer Slides

Plywood

Melamine

Veneer Edgebanding

Kitchens

Doors

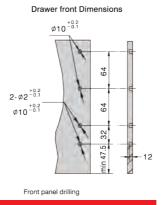
Kitchen Accessories

Hinges

NL = Nominal Slide Length LT = Internal cabinet Depth

Cabinet edge LT 37

LT=NL+3



Wood back panel

Wood back panel

Wood bottom

I W-86

Laminate

Solid Surface

Closets

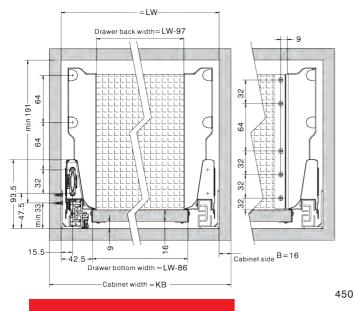
Furniture

Pulls & Knobs

MEASUREMENTS SHOWN FOR 16mm BOARD

LW=Internal Cabinet Width

Standard drawer



Self-closing

LT

L=31

Lighting

Grommets
Locks,

Lock Systems

Molding, Carvings

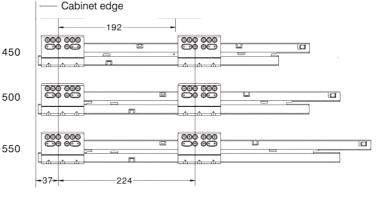
Tools

Adhesives Solvents Abrasives

Chemicals Staples Screws

For 18mm Board
Use the following
Drawer Bottom Width = LW-92





Double Wall Undermount Soft-Close

Kitchens

Doors

Kitchen Accessories

Hinges

Drawer Slides

Plywood Melamine

Veneer Edgebanding

Laminate

Solid Surface

Closets

Furniture Hardware

> Pulls & Knobs

Lighting

Grommets

Locks, Lock Systems

Molding, Carvings

Tools

Adhesives Solvents Abrasives

Chemicals Staples Screws • Concealed, Full Extension

• Dynamic LOAD capacity: 40kg

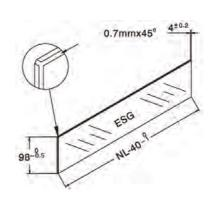
• Finish: Metallic Grey

• Tool Free Assembly and Removal of Drawer

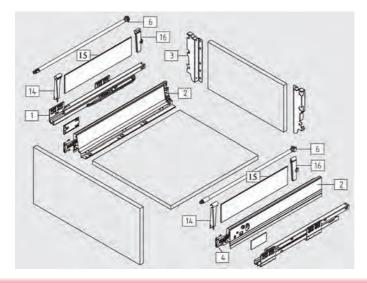
Silent System Guarantees Smooth Run Without Noise

• Up & Down Adjustment, Left & Right Adjustment





ORDER NUMBER	DESCRIPTION
25-505DG	14" DOUBLE-WALL FULL EXTENSION SLIDE WITH SINGLE RAILING & GLASS SIDES
25-507DG	16" DOUBLE-WALL FULL EXTENSION SLIDE WITH SINGLE RAILING & GLASS SIDES
25-509DG	18" DOUBLE-WALL FULL EXTENSION SLIDE WITH SINGLE RAILING & GLASS SIDES
25-511DG	20" DOUBLE-WALL FULL EXTENSION SLIDE WITH SINGLE RAILING & GLASS SIDES
25-516DG	22" DOUBLE-WALL FULL EXTENSION SLIDE WITH SINGLE RAILING & GLASS SIDES



- #1 SLIDES LEFT / RIGHT
- #2 DRAWER SIDES & COVER CAPS LEFT / RIGHT
- #3 BACK FIXING BRACKETS LEFT / RIGHT
- #4 FRONT FIXING BRACKET LEFT / RIGHT
- #6 SIDE RAILS LEFT / RIGHT
- #14 FRONT ADAPTER FOR GLASS
- #15 GLASS BOXEDSIDE LEFT/RIGHT
- #16 REAR ADAPTER FOR GLASS



Double Wall Undermount Soft-Close

Concealed, Full Extension

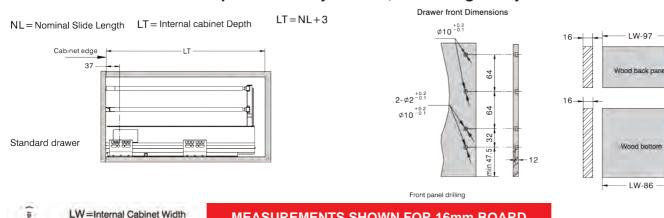
Dynamic LOAD capacity: 40kg


• Finish: Metallic Grey

Tool Free Assembly and Removal of Drawer

Silent System Guarantees Smooth Run Without Noise

• Up & Down Adjustment, Left & Right Adjustment





Kitchens

Doors

Kitchen Accessories

Hinges

Drawer Slides

Plywood

Melamine

Veneer Edgebanding

Laminate

NL-24

Solid Surface

Closets

Furniture

Pulls

Knobs

Lighting

Grommets

Locks, Lock **Systems**

Molding, Carvings

Tools

Adhesives Solvents Abrasives

Double Wall Undermount Soft-Close

Kitchens

Doors

Kitchen Accessories

Hinges

Drawer Slides

Plywood Melamine

Veneer Edgebanding

Laminate

Solid Surface

Closets

Furniture Hardware

> Pulls & Knobs

Lighting

Grommets

Locks, Lock Systems

Molding, Carvings

Tools

Adhesives Solvents Abrasives

Chemicals Staples Screws **Box Side Option**

• Metal-Box Side Option

Use With 25-509DR, 25-511DR, 25-516DR, 25-509DR2, or 25-511DR2

• Finish: Metallic Gray

Tool Free Assembly And Removal Of Side





PART #	DESCRIPTION
H6.4501MS	18" METAL SIDE PANEL
H6.5001MS	20" METAL SIDE PANEL
H6.5501MS	22" METAL SIDE PANEL

USE WITH 25-509DR, 25-511DR, 25-516DR, 25-509DR2, Or 25-511DR2 DOUBLE WALL SLIDE

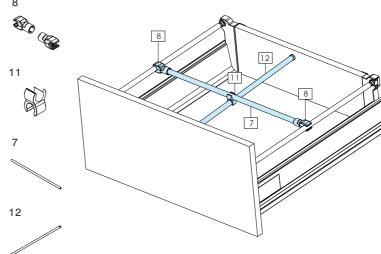


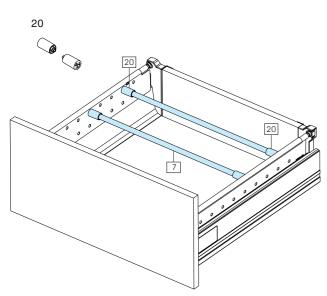


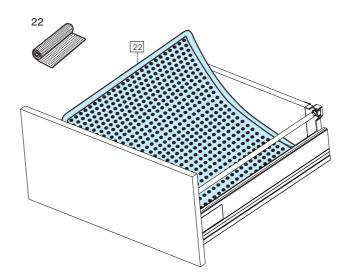
Double Wall Undermount Soft-Close

Under mount Soft Close Accessories

PART #	DESCRIPTION	DIA.
H6.01042D	DOUBLE-WALL CROSS RAIL CONNECTOR	8
H6.01046D	DOUBLE-WALL DIVIDER RAIL CONNECTOR	11
H6.01043D	DOUBLE-WALL DIVIDER RAIL CONNECTOR 1100MM CUT TO SIZE	7
H6.01047D	DOUBLE-WALL DIVIDER RAIL	12
H6.01048D	DOUBLE-WALL CONNECTOR FOR METAL SIDES	20
H6.01500D	ANTI-SLIP MAT 500MM	22







Kitchens

Doors

Kitchen Accessories

Hinges

Drawer Slides

Plywood Melamine

Veneer

Edgebanding

Laminate

Solid Surface

Closets

Furniture

Pulls &

Knobs

Lighting

Grommets

Locks, Lock Systems

Molding, Carvings

Tools

Adhesives Solvents Abrasives



Double Wall Undermount Soft-Close

Kitchens

Doors

Kitchen Accessories

Hinges

Drawer Slides

Plywood Melamine

Veneer Edgebanding

Laminate

Solid Surface

Closets

Furniture Hardware

> Pulls & Knobs

Lighting

Grommets

Locks, Lock Systems

Molding, Carvings

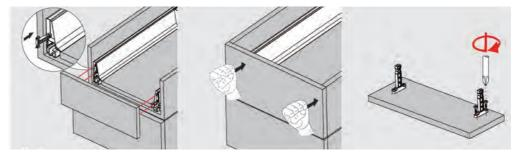
Tools

Adhesives Solvents Abrasives

Chemicals Staples Screws

Installation Jig





PART#

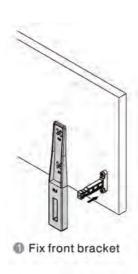
DESCRIPTION

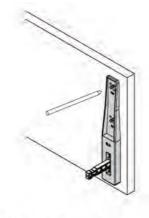
H6.003U

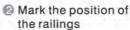
DRILLING JIG

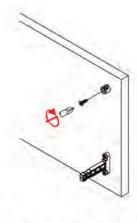
USE WITH 25-509DR, 25-511DR, 25-516DR, 25-509DR2, Or 25-511DR2 DOUBLE WALL SLIDE












S Fix the dowel of the railing with screw into the drawer front







Soft-Close Undermount

Kitchens

Doors

Kitchen Accessories

Hinges

Drawer Slides

Plywood Melamine

Veneer Edgebanding

Laminate

Solid Surface

Closets

Furniture Hardware

> Pulls & Knobs

Lighting

Grommets

Locks, Lock Systems

Molding, Carvings

Tools

Adhesives Solvents Abrasives

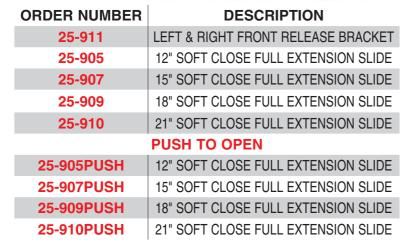
Chemicals Staples Screws Full Extension Undermount Slides for Frame and Frameless Cabinets
(with locking device and damper)
(Max Drawer Side Thickness: 16mm)



- LOAD capacity:25kg
- Finish: zinc plated
- Length:229-533mm
- Full extension
- Tool free assembly and removal of drawer
- Silent system guarantees smooth run without noise
- Drawer height adjustment: 0 +3mm











Soft-Close Undermount

Cabinet edge

9 9 9

305

96

381

128

192

457

192

533

4

32

37

224

256

SKW=Internal Drawer Width

Max16(5/8")

SKW=LW-42(1-5/8")

21(13/16"")

LW

LW

Internal Cabinet Width

LW=Internal Cabinet Width

LW=Internal Cabinet Width

Laminate

Kitchens

Doors

Kitchen

Hinges

Drawer Slides

Plywood Melamine

Veneer

Edgebanding

Accessories

Solid Surface

Closets

Furniture Hardware

Pulls & Knobs

Lighting

Grommets

Lock Systems Molding,

Locks,

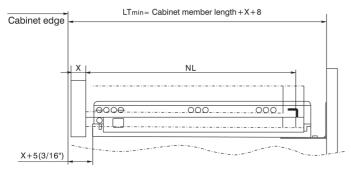
Carvings

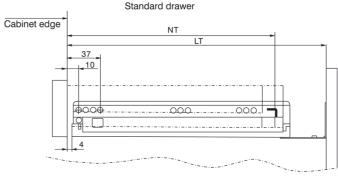
Adhesives Solvents Abrasives

Chemicals Staples Screws

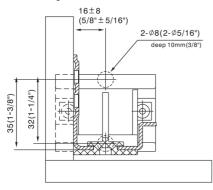
NL = Nominal Slide Length LT = Internal cabinet Depth

Inner drawer





Plastic Rear Mounting Bracket





Soft-Close Full Extenstion Side Mount

Kitchens

Doors

Kitchen Accessories

Hinges

Drawer Slides

Plywood Melamine

Veneer Edgebanding

Laminate

Solid Surface

Closets

Furniture Hardware

> Pulls & Knobs

Lighting

Grommets

Locks, Lock Systems

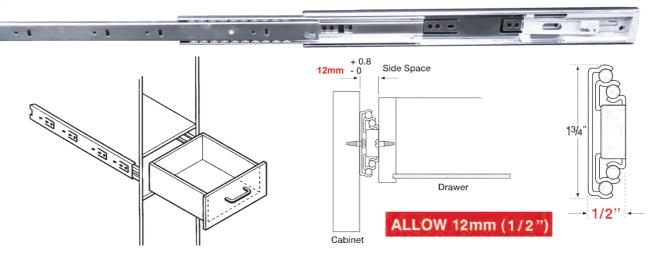
Molding, Carvings

Tools

Adhesives Solvents Abrasives





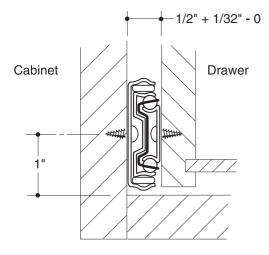


ORDER NUMBER	DESCRIPTION
25-240	12" SOFT-CLOSING FULL EXTENSION SLIDE
25-242	14" SOFT-CLOSING FULL EXTENSION SLIDE
25-244	16" SOFT-CLOSING FULL EXTENSION SLIDE
25-246	18" SOFT-CLOSING FULL EXTENSION SLIDE
25-248	20" SOFT-CLOSING FULL EXTENSION SLIDE
25-250	22" SOFT-CLOSING FULL EXTENSION SLIDE



100 Lb. Full Extension Drawer Slide





ORDER NUMBERS

10"	25-130
12"	25-112
14"	25-11 4
16"	25-116
18"	25-118
20"	25-120
	25-122
	25-124

Description

- · Non-handed design permits mounting to right or left side of cabinet
- Full 32 mm hole pattern accommodates screw mounting at front, center and rear positions to securely fasten slide in place
- Anochrome finish with lacquer provides for superior corrosion resistance - over 100 hours salt spray test

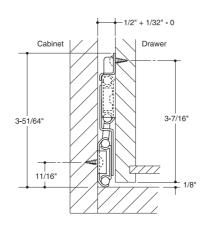


100 lb. Capacity - Chrome Plated

150 Lb. Full Extension Drawer Slide

150 lb. Capacity, Heavy Duty, Nylon Wheel, Steel Ball Bearings





Description

- Side mount, 3-51/64" height
- Requires 1/2", + 1/32", 0" clearance on each side
- Cold rolled steel, zinc plated
- · Non-handed "Quick-disconnect" drawer member, positive lock-in devise to prevent drawers from falling out in shipping

Kitchens

Doors

Kitchen Accessories

Hinges

Drawer Slides

Plywood Melamine

Veneer

Edgebanding

Laminate

Solid Surface

Closets

Furniture

Pulls Knobs

Lighting

Grommets

Locks, Lock **Systems**

Molding, Carvings

Tools

Adhesives Solvents Abrasives

Chemicals Staples Screws

ORDER NUMBERS

16".....25-176 18".....25-178 20".....25-180 22".....25-182

500 Lb. Super Duty Drawer Slides

Kitchens

Doors

Features:

Spring loaded locking system ensures positive lock

Precision ball bearings

- · Cushioned in-stop for noise absorption
- Non-disconnect

Kitchen Accessories

· Steel ball cage for higher load and impact implications

Load Rating: 300-500 lbs (136-227 kg)/pair* * 300 lbs (136 kg)-75,000 cycles,

* 500 lbs (227 kg)-10,000 cycles

Drawei Slides

Hinges

Side Space: 3/4" (19 mm)

Plywood Melamine

Veneer Edgebanding

Laminate

Solid Surface

Closets

Furniture Hardware

> Pulls Knobs

Lighting

Grommets

Locks, Systems

Molding,

Carvings

Adhesives Solvents Abrasives

Tools


Chemicals Staples Screws

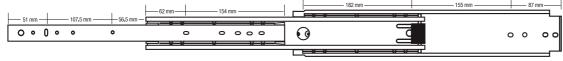


ORDER NUMBERS

12"25-352	22" <mark>25-362</mark>
14" <mark>25-354</mark>	24" <mark>25-364</mark>
16" <mark>25-356</mark>	26" <mark>25-366</mark>
18" <mark>25-358</mark>	28" <mark>25-368</mark>
20"25-360	30"25-370

-278 mm







400 Lb. Heavy Duty Drawer Slides

LOAD rating based on application:

- Modest use: 500 lbs. - Normal use: 400 lbs.

- Vehicular use: 300 lbs.

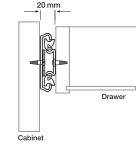
- Flat mount use: 180 lbs.

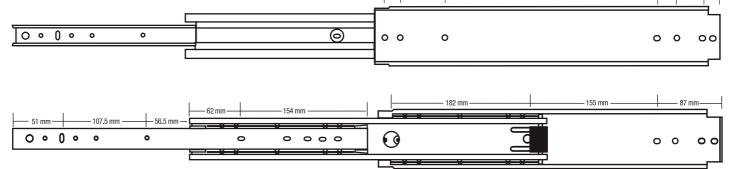
ORDER NUMBERS

16".....25-476 24"25-484 18".....25-478 26"25-486 20".....25-480 28"25-488

22".....25-482







100 Lb. Full Extension Drawer Slide



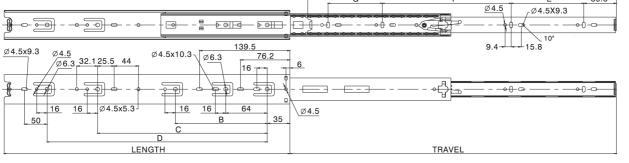
32mm Mounting System

• 100 Lb. Capacity

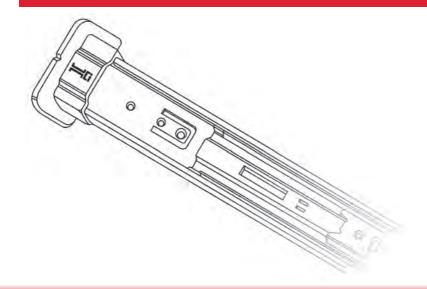
• 1" Over Travel

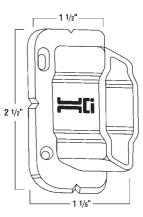


HOLE PATTERN Chrome **Black TRAVEL** В Ε Α 10"...... 25-22025-320 275 169 248 160 12"..... 25-222 14"..... 25-224 325 298 224 96 128 16"...... 25-226 375 348 224 128 128 18"..... 25-22825-328 224 425 398 288 128 192 20"...... 25-23025-332 22"...... 25-232 475 448 224 352 160 192 24"..... 25-23425-336 525 416\224 352 498 192 224 575 548 224 352 416 224 224 625 598 224 352 480 224 288 50.5 Ø4.5 Ø4.5X9.3 ---**→** Θ| -⊶)-∈



Rear Mount Socket for all Eull Extension Slides





ORDER NUMBERS

Left and Right 25-132

Kitchens

Doors

Kitchen Accessories

Hinges

ORDER NUMBERS

Drawer Slides

Plywood Melamine

Veneer Edgebanding

Laminate

Solid Surface

Closets

Furniture Hardware

Pulls

Knobs Lighting

Grommets

Locks, Lock **Systems**

Molding, Carvings

Tools

Adhesives Solvents Abrasives

250 Lb. Full Extension Drawer Slide



Doors

Kitchen Accessories

Hinges

Drawer Slides

Plywood Melamine

Veneer Edgebanding

Laminate

Solid Surface

Closets

Furniture Hardware

> Pulls & Knobs

Lighting

Grommets

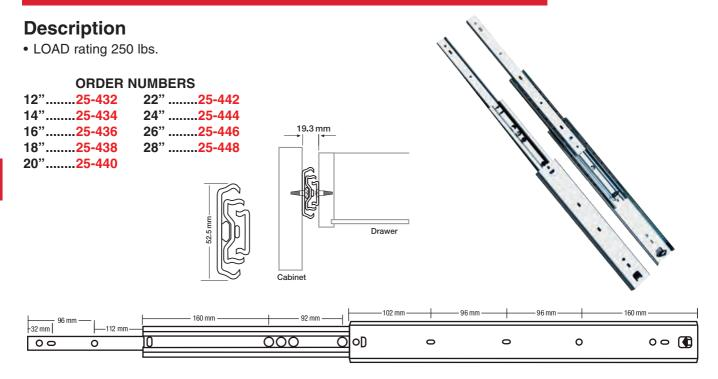
Locks, Lock Systems

Molding, Carvings

Tools

Adhesives Solvents Abrasives

Chemicals Staples Screws



Stainless Steel Slides

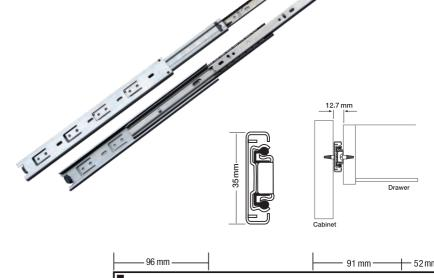
Description

• Stainless Steel ball bearings

 Ideal for marine and outdoor applications or conditions where moisture is a factor

ORDER NUMBERS



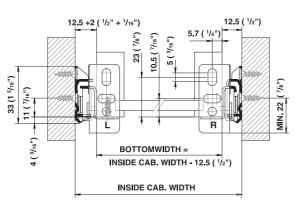




Tilt Fitting



Drawer runner with tilt fitting: Special fitting mounts to drawer front or Pullout. Suitable for cutting boards and Pull-out shelves in kitchen cabinets as well as Pull-out shelves in entertainment units and keyboard shelves.





Plywood Melamine Veneer Edgebanding

Doors

Kitchen Accessories

Hinges

Drawer Slides

Laminate

Solid

Surface Closets

Furniture Hardware

Pulls Knobs

Lighting

Grommets

Locks, Lock **Systems**

Molding, Carvings

Tools

Adhesives Solvents Abrasives

Chemicals Staples Screws

ORDER NUMBERS

14"..... 25-574 16"...... 25-576

UNDER SURFACE SLIDE 18"...... 25-578

Mounting Slide



- · Height Adjustment: Positive hold-out and hold-in lock
- Features: Front edge beveled for user protection
- LOAD rate: 60 lbs. per pair based on 16" slides in normal usage
- Mounting: Top Mounting with holes for #8 pan head screws.

Econo Keyboard Tray

with mouse-pad extension





ORDER NUMBER.....43-460

Ergonomic Keyboard Support

Kitchens

Doors

Kitchen

Accessories

Hinges

Drawer Slides

Plywood Melamine

Veneer Edgebanding

Laminate

Solid Surface

Closets

Furniture Hardware

> Pulls & Knobs

Lighting

Grommets

Locks, Lock Systems

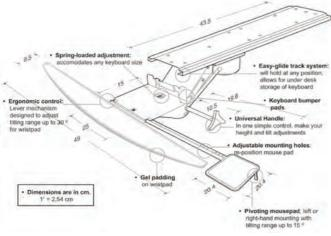
Molding, Carvings

Tools

Adhesives Solvents Abrasives

Chemicals Staples Screws **Description**

- Gel Pad For Wrist Comfort
- Ergonomic Controls For Tilt And Height
- Mouse Pad Swivels For Easy Concealment
- System Slides Under
- Black Finish





Adjustable Mounting Keyboard Slides

- Height Adjustment: Mounting brackets adjust 2-3/8" to 3-5/8"
- Features: Friction locking, front edge beveled for user protection
- LOAD rate: 60 lbs. per pair based on 16" slides in normal usage
- Mounting: Top Mounting with holes for #8 pan head screws.

ORDER NUMBERS

14"......25-584 16".....25-586 18".....25-588

Available in black only



CPU Holders



Features

- · Unit mounts underneath desk top
- CPU is secured by heavy duty adjustable straps that accommodate varying widths and heights
- Unit extends and rotates 360°
- · Material: Steel with nylon straps

Order number43-408



Features

- Stationary unit mounts underneath desk top
- Height and width can be easily adjusted
- · Material: Steel

Order number43-410

SELF CLOSING

- Aesthetic Looking Steel Structure
- Self-Closing Feature
- 2 Drawer Side Heights
- 7 Drawer Lengths 86mm
- Electrostatic Paint
- 75 Lb. LOADing Capacity
- Safety Pull-Out Stop System
- 2 Dimensional Front Adjustment (Horizontal / Vertical)





Kitchens

Doors

....

Kitchen Accessories

Hinges

Drawer Slides

Plywood Melamine

Veneer Edgebanding

Laminate

Solid Surface

Closets

Furniture Hardware

Pulls & Knobs

Lighting

Grommets

Locks, Lock Systems Molding, Carvings

STANDARD DRAWER SAMBOX 150

HIT #	FINISH	MATERIAL	•/▼	PACKING	LENGTH IN CLOSED POSITION	LOSS OF EXTENSION	CAPACITY Dynamic Load	kg/box
H3.9150350	WHITE	STEEL	•	BULK 5 SETS / BOX	350mm. 14"	87mm.	75 lb.	7.24
H3.9150400	WHITE	STEEL	•	BULK 5 SETS / BOX	400mm. 16"	97mm.	75 lb.	8.24
H3.9150450	WHITE	STEEL	•	BULK 5 SETS / BOX	450mm. 18"	97mm.	75 lb.	9.36
H3.9150500	WHITE	STEEL	•	BULK 5 SETS / BOX	500mm. 20"	97mm.	75 lb.	10.24
H3.9150550	WHITE	STEEL	•	BULK 5 SETS / BOX	550mm. 22"	97mm.	75 lb.	11.02

l.				STAI	NDARD DRAW	/ER SAMBO	K 86		
	HIT #	FINISH	MATERIAL	•/▼	PACKING	LENGTH IN CLOSED POSITION	LOSS OF EXTENSION	CAPACITY Dynamic Load	kg/box
	H3.9086250	WHITE	STEEL	•	BULK 10 SETS / BOX	250mm. 10"	87mm.	75 lb.	6.24
	H3.9086300	WHITE	STEEL	•	BULK 10 SETS / BOX	300mm. 12"	87mm.	75 lb.	7.24
	H3.9086350	WHITE	STEEL	•	BULK 10 SETS / BOX	350mm. 14"	97mm.	75 lb.	8.24
	H3.9086400	WHITE	STEEL	•	BULK 10 SETS / BOX	400mm. 16"	97mm.	75 lb.	9.36
	H3.9086450	WHITE	STEEL	•	BULK 10 SETS / BOX	450mm. 18"	97mm.	75 lb.	10.24
	H3.9086500	WHITE	STEEL	•	BULK 10 SETS / BOX	500mm. 20"	117mm.	75 lb.	11.11
	H3.9086550	WHITE	STEEL	•	BULK 10 SETS / BOX	550mm. 22"	117mm.	75 lb.	11.47







20	AHHHIM!	H3.9	000001
1	1000	08	H3.9000008



450 400 350

300

Tools

Adhesives Solvents Abrasives



STANDARD DRAWER SAMBOX 86

Kitchens

Doors

Kitchen Accessories

Hinges

Drawer Slides

Plywood Melamine

Veneer Edgebanding

Laminate

Solid Surface

Closets

Furniture Hardware

> Pulls Knobs

Lighting

Grommets

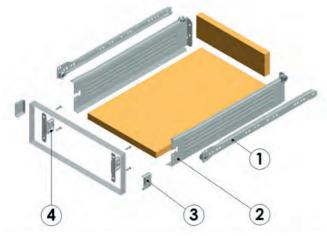
Locks, Lock **Systems**

Molding, Carvings


Tools

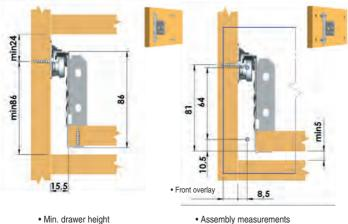
Adhesives Solvents Abrasives

Chemicals Staples Screws

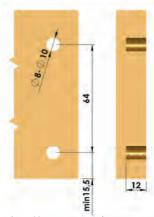


- 1. U type carcase profiles left+right
- 2. Drawer sides left+right
- 3. Plastic cover cap
- Plastic front fixing brackets

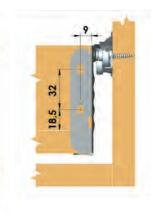




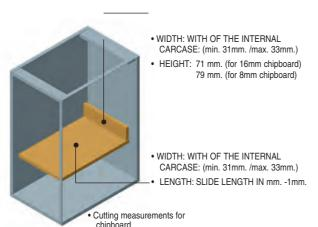
· Assembly measurements for screw-on front

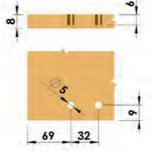


Assembly measurements for dowel in front

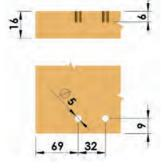


· Drawer back panel drilling measurments





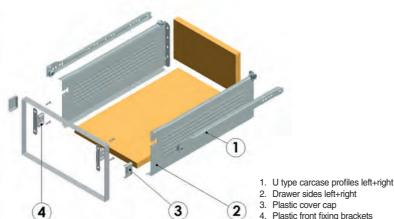
· Drilling measurments of bottom of the drawer panel for knock-in adapter claw version (for 8mm chipboard)



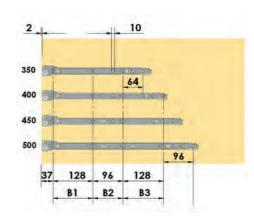
· Drilling measurments of bottom of the drawer panel for knock-in adapter claw version (for 16mm chipboard)



STANDARD DRAWER SAMBOX 150



- Drawer sides left+right
- Plastic cover cap
- 4. Plastic front fixing brackets



Drawer Slides

Kitchens

Doors

Kitchen

Hinges

Accessories

Plywood Melamine

Veneer Edgebanding

Laminate

Solid Surface

Closets

Furniture

Pulls Knobs

Lighting

Grommets

Locks, Lock Systems

Molding, Carvings

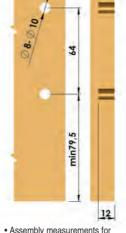
Tools


Adhesives Solvents Abrasives

Chemicals Staples Screws

99 150 min 150 145 74.5 15,5 Front overlay · Min. drawer height

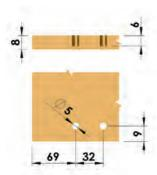
 Assembly measurements for screw-on front



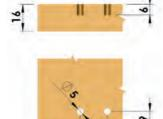


Assembly measurements for dowel in front

· Drawer back panel drilling measurments

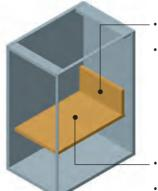


 Drilling measurments of bottom of the drawer panel for knock-in adapter claw version (for 8mm chipboard)



 Drilling measurments of bottom of the drawer panel for knock-in adapter claw version (for 16mm chipboard)

69



 Cutting measurements for chipboard

WIDTH: WITH OF THE INTERNAL CARCASE: (min. 31mm. /max. 33mm.) • HEIGHT: 135 mm. (for 16mm chipboard) 143 mm. (for 8mm chipboard)

> WIDTH: WITH OF THE INTERNAL CARCASE: (min. 31mm. /max. 33mm.)

• LENGTH: SLIDE LENGTH IN mm. -1mm.



Kitchens

Doors

Kitchen Accessories

Hinges

Drawer Slides

Plywood Melamine

Veneer Edgebanding

Laminate

Solid Surface

Closets

Furniture Hardware

> Pulls & Knobs

Lighting

Grommets

Locks, Lock Systems

Molding, Carvings

Tools

Adhesives Solvents Abrasives

Chemicals Staples Screws




U.S. Futaba, Inc.

Flat Panel Wall Mount Single Arm

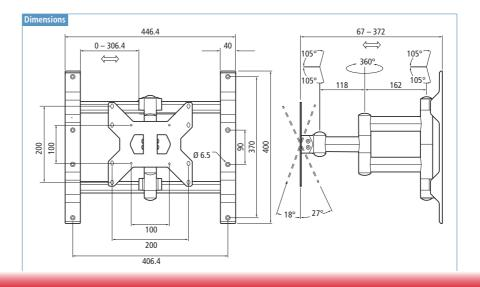






Features

- >> Durable aluminum construction
- Includes both 100 mm and 200 mm VESA brackets
- ➤ Horizontal adjustment from 8" - 27"
- Vertical adjustment from 4-7/8"-17"
- >> Extends, tilts and swivels
- >> Collapses to less than 3" depth
- >> Supports TVs from 20"- 32" up to 110 lbs



Kitchens

Doors

Kitchen Accessories

Hinges

Drawer Slides

Plywood Melamine

Veneer Edgebanding

Laminate

Solid Surface

Closets

Furniture

Pulls & Knobs

Lighting

Grommets

Locks, Lock Systems

Molding, Carvings

Tools

Adhesives Solvents Abrasives

Flat Panel TV Lift - WHISPER 1000

Kitchens

Doors

Kitchen Accessories

Hinges

Drawei Slides

Plywood Melamine

Accommodates TVs 50"- 65"

Veneer Edgebanding

Solid

Surface

Closets

>> Rack and pinion design with unique stability system

Laminate Quiet operation

Features

>> Reverse safety function

>> Requires only 2-13/16" depth behind the TV

>> Requires a build in height of only 29-1/2"

>> Weight capacity 225 lbs

▶ 39-3/8" of travel Furniture Hardware

>> Simple and fast mounting

>> IR remote available

Pulls >> UL listed power supply Knobs

Lighting

Grommets

Complete inside one carton

>> Remote control (RF)

Manual push switch

>> Adjustable lid lifter

>> Plug and play assembly

>> Universal TV mounting bracket

Molding, Carvings

Systems

Locks,

Lock

Tools

Adhesives Solvents Abrasives

Chemicals Staples Screws





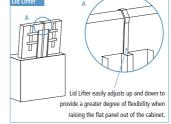
39-3/8" of Travel

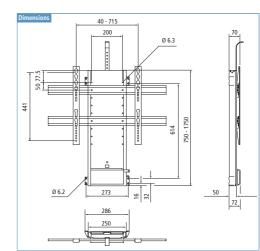
(29-1/2" to 68-7/8")











Flat Panel TV Lift - WHISPER RIDE







Kitchens

Doors

Kitchen Accessories

Hinges

.....

Drawer Slides

Plywood Melamine

weiamine

Veneer Edgebanding

Laminate

Solid Surface

Closets

Furniture Hardware

Pulls & Knobs

Lighting

Grommets

Locks, Lock

Systems

Molding,
Carvings

Tools

Adhesives Solvents Abrasives

Chemicals Staples Screws

Complete inside one carton

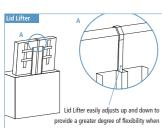
- >> Remote control (RF)
- >> Manual push switch
- >> Adjustable lid lifter
- >> Plug and play assembly
- >> Universal TV mounting bracket

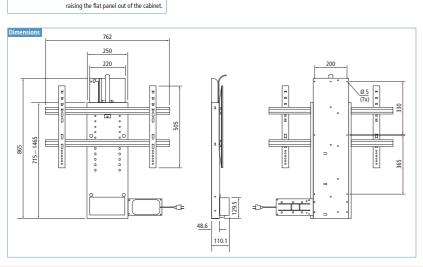


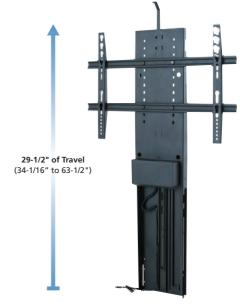
Features

Accommodates TVs 37"- 48"

- Rack and pinion design with unique stability system
- Uses German Bosch® motor for reliable and quiet operation
- → Requires only 2-3/4" depth behind the TV
- >> Weight capacity 200 lbs
- ▶ 29-1/2" of travel
- >> Simple and fast mounting
- >> UL listed power supply







Flat Panel TV Lift - WHISPER 700

Kitchens

Doors

Kitchen Accessories

Hinges

Drawer Slides

Plywood Melamine

Veneer Edgebanding

Laminate

Solid Surface

Closets

Furniture Hardware

Pulls

Knobs

Grommets

Lighting

Locks, Lock **Systems**

Molding, Carvings

Tools

Adhesives Solvents Abrasives

Chemicals Staples Screws



Accommodates TVs 26"- 42"


Features

- >> Rack and pinion design with unique stability system
- >> Quite operation
- >> Reverse safety function
- >> Requires only 2-13/16" depth behind the TV
- >> Weight capacity 220 lbs
- >> 27-3/16" of travel
- >> Simple and fast mounting
- >> UL listed power supply







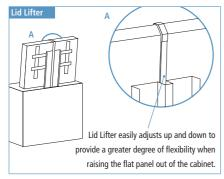


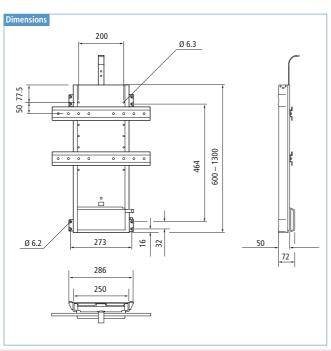
Flat Panel TV Lift - WHISPER 700

Complete inside one carton

- >> Remote control (RF)
- >> Manual push switch
- >> Adjustable lid lifter
- >> Plug and play assembly
- >> Universal TV mounting bracket







Kitchens

Doors

Kitchen Accessories

Hinges

Drawer Slides

Plywood Melamine

Veneer Edgebanding

Laminate

Solid Surface

Closets

Furniture Hardware

Pulls & Knobs

Lighting

Grommets

Locks, Lock Systems

Molding, Carvings

Tools

Adhesives Solvents Abrasives

Flat Panel TV Lift - VERSALIFT

Kitchens

Doors

Kitchen Accessories

Hinges

Drawer Slides

Plywood Melamine

Veneer

Laminate

Edgebanding

Solid Surface

Closets

Furniture

Hardware

Pulls Knobs

Lighting

Grommets

Locks, Lock **Systems**

Molding, Carvings

Tools

Adhesives Solvents Abrasives

Chemicals Staples Screws





Accommodates TVs 10"- 26"

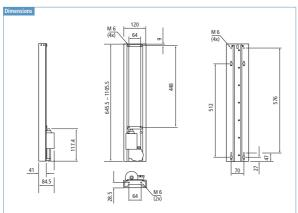
Features

- >> The remote control lift designed for multiple applications
- >> Perfect for raising and lowering TVs, desk monitors and cabinet shelves
- >> Ideal for limited space applications in boats, RVs, footboards, end tables and flat mounted in base cabinets

>> Weight capacity 110 lbs

- >> 18" of travel
- Accommodates TVs/monitors up to 26"
- >> UL listed power supply





Complete inside one carton:

- ▶ Remote control (RF)
- Manual push switch
- >> Plug and play assembly
- >> Universal TV mounting bracket





